

(LEVEL-O) PROGRESS REPORT (2022-2023) PROGRAM FIST

(Participating Departments - Botany, Chemistry, Computer Science, Mathematics, Physics & Zoology)



JAMAL MOHAMED COLLEGE (Autonomous) Tiruchirappalli - 620 020. Tamil Nadu. +91 431 2331135 | princi@jmc.edu | www.jmc.edu





(Participating Departments - Botany, Chemistry, Computer Science, Mathematics, Physics & Zoology)



FIST PROGRAM (LEVEL-O)

PROGRESS REPORT (2022-2023)

PROJECT NO.SR/FST/College - 2018-315(c) dated 22nd July 2019

Submitted to



DEPARTMENT OF SCIENCE & TECHNOLOGY Technology Bhawan, New Mehrauli Road, New Delhi - 110 016.

Submitted by



JAMAL MOHAMED COLLEGE (Autonomous) 7, Race Course Road, Khaja Nagar, Tiruchirappalli - 620 020. Tamil Nadu.

SUMMARY OF PROGRESS REPORT SUBMITTED FOR REVIEW MEETING

DST File No: SR/FST/ College- 2018-315 (c) dated 22 nd July 2019	College Nat Tamil Nadu	rappalli,			
Total Sanctioned amount (In	Total	Total Expenditu	Name of the Equipr for		Name of the
Lakh): Rs. 110.0 Lakhs (Rupees Hundred ten Lakhs only)	amount Received (In Lakh)	re as on 31.3.2023 (Capital + General)	1 st Instalment	2 nd Instalment	Equipment s procured as on 31.3.2023
1. Capital: Rs. 107.0 Lakhs 2. General: Rs. 3.0 Lakhs	1. Capital: Rs. 105.0 Lakhs 2. General: Rs. 75,000/- Interest earned thereon (in Rs) Rs. 2,79,528/- (Rs. 2,49,994/- + Rs. 29,534/-)	Rs. 105.75 Lakhs	 FT-IR spectrometer (Model ALPHA II, Bruker-Germany) MULTIRAM- Bruker of FT RAMAN spectrometer model MULTIRAM 	3. BINARY HPLC 4. Atomic Absorption Spectrometer Model: ICE FIOS 1	 FT-IR spectromete r (Model ALPHA II, Bruker- Germany) MULTIRA M-Bruker of FT RAMAN spectromete r model MULTIRA M BINARY HPLC Atomic Absorption Spectromet er Model: ICE FIOS 1

Status of procurement of	Expendit ure (lakh)	Maintenance	ip about the status e W, B, IF & M are pr	-		
Networking (NW)/ Books(B)/ Infrastructure(IF) development,	NW – Rs. 7.0 Lakhs B – Rs.	Category	Components Procured	No.	Amou nt Spent	Amount Received
Maintenance Etc.,	1.0 Lakhs IF – Rs. 5.0 Lakhs		Lenovo Tower Server ST50	1	Rs	Rs
(As per the sanctioned items)	M- Rs. 75 Thousands	NW	Lenovo Desktop System	11	7,13,6 83/-	7,00,000/- Excess: Rs.13,683/-
			UPS –Numeric	1		
		В	Books	123	Rs 1,00,2 67/-	Rs 1,00,000/- Excess:Rs.2 67/-
			Epson Laser Projector	1		
			Projector Accessories	3	Rs	Rs 5,00,000
		IF	Ahuja Audio System	8	4,86,0 50/-	Balance: Rs.13,950/-
			Lenovo Desktop System	2		
		М	Maintenance	-	Rs 75,000	Rs 75,000
		categories h	amount spent, Rs 2 has been adjusted 13,950/- in the IF	against	the balan	
Scientific	No. of Publi		Brief of on Progre	SS		
Progress based on the 1 st instalment (Achievements- publications/ patents/ others etc.,)	DST FIST F Patents (Nur Others, if an No. of public than FIST Fa	nber): y: cations other	A common Instrumentation centre (JAMIC) ha been established with four major instruments viz FT-IR Spectrometer, FT-RAMAN spectromete BINARY HPLC and Atomic Absorptic Spectrometer. Jamal Mohamed College is categorized as 'Bar A' in ARIIA 2021. Departments - Botany, Chemistry, Mathematic Physics and Zoology received grant a sum of Rs.99,34,696/- under the DBT Star Colleg Scheme. Details of various categories presented in th following table:			nstruments viz., N spectrometer, ic Absorption orized as 'Band y, Mathematics, grant a sum of Star College

	Category	Number
	l lications With DST FIST	035
2.	ilities ther than DST ST facilities	265
	tents	28 Filed 03 Granted
	Contents veloped	315
Pr	jects (Faculty)	Extra mural: 02 College Sponsored: 59
Pr	jects (Student)	PG (Individual): 367 UG (Group): 130
Тт	ining	Hands on experiments: 14 One-week certificate programme: 01

SUMMARY OF PROGRESS REPORT SUBMITTED FOR REVIEW MEETING

Project No: SR/FST/ College-2018-315 (c) dated 22nd July 2019 Date of Sanction: 22nd July 2019 Name & Address of FIST PG College: Jamal Mohamed College, Tiruchirappalli – 620 020 State: Tamil Nadu Total Sanction on Budget by DST: Rs. 110.0 Lakhs College Contribution Budget Details (If it is 50-50): NA

Sr. No	Budget Approved/ Sanctioned individual Equipment	Actual Equipment Name Procured	Make/ Model	Infrastructure Facility Details (Kindly	Networking Details (Kindly Specify Each	Funds Released		Total Expenditure Based on	
	Name Department wise	by the College	Details	Specify Each Item Individually)	Item Individually)	1 st		Statement of Expenditure	
1	1. FTIR advanced spectrometer with Raman module – Rs.60 Lakhs 2. Atomic Absorption Spectrometer Analytical cum semi preparative binary Gradient HPLC system – Rs. 32.0 Lakhs Total – Rs. 92.0 Lakhs	 FT-IR spectrometer ALPHA II, B Germany) MULTIRA RAMAN spectrometer MULTIRAM (Bruker- Gern 3. BINARY I Breeze QS – (USA) Atomic At Spectrometer iCE FIOS 	ruker- M-FT model many) HPLC - Waters			Rs. 60.0 Lakhs	Rs. 32.0 Lakhs	Rs. 1,02,96,704.94/- * (*Excess Rs. 10,96,704.94/- is contributed by Management for purchase of Equipment)	
2.	92.0 Lakiis	<u> </u>		a. E-Learning: Epson Laser Projector – 1, Projector Accessories – 3, Ahuja Audio System – 8, Lenovo Desktop System – 2, b. Books - 123		Rs. 6.0 Lakhs		Rs. 5,86,317/-* (*Balance amount Rs. 13,683/- is spent for Networking)	
3.					Lenovo Tower Server ST50 – 1, Lenovo Desktop System – 11, UPS – Numeric - 1	Rs. 7.0 Lakhs		Rs. 7,13,950/-* (*Excess amount Rs. 13,683/- is adjusted from Infrastructure head and Rs. 267 is contributed by Management)	

DST – Fund for Improvement in S&T Infrastructure (FIST 2000)

	CONTENT	Page No
Part – A		
	Brief outline of the College	1
	Teaching and Research activities	1
	Facilities created	2
<u>Part - B</u>	Pro-forma for Report for utilization of FIST support	4
Annexure 1	Details of Books Purchased	29
Annexure 2	Research Publications	36
Annexure 3	Patent Granted & Filed	48
<u>Part - C</u>	Sanction Letter 1 & 2	50 & 51
	Audited Documents and Receipts	
Enclosure 1	Statement of Expenditure (for the Period from 1st April 2022 to 31st March 2023)	52
Enclosure 2	Utilization Certificate (for the Period from 1st April 2022 to 31st March 2023)	53
Enclosure 3	Receipt of interest earned submitted to NTR portal (Bharatkosh gov.in)	55
<u>Part - D</u>		
Enclosure 4	Brochure of DST-FIST Instrumentation Facilities	56

<u> PART – A</u>

Jamal Mohamed College (Autonomous) Tiruchirappalli – 620020

(Project No: SR/FST/College-2018-315 (c) dated 22nd July 2019)

Brief Outline of the College:

Jamal Mohamed College as a religious minority institution founded in 1951, with the primary objective of providing higher education to the downtrodden and socially backward section of the society. In 1972, the college was recognized by UGC New Delhi, for the purposes of Grants under section 2(F) and 12(B) of the University Grants Commission Act 1956. In 1977, on the recommendation of the University of Madras, the UGC recognized the college as one of the ten "Lead colleges" in the university area.

The college able to scale greater heights and rise to the present status with 23 UG and 21 PG courses. The college has strength of around 12000 students. There are 145 Government Aided teaching faculty and 357 staff members are working under the self-finance stream.

Teaching and Research Activities:

Teaching:

We have an effective ERP system with which we have been conducting all the regular UG and PG classes. Many faculty development programs, webinars, training programs and workshops have been organized by the departments for the benefit of the teachers and students. All our faculty members have attended faculty development programs, orientation / refresher programs, webinars and workshops for the enrichment of their knowledge and enhancement of their teaching skills. Most of the faculty members are using the ICT facilities and smart classrooms available in their departments, for effective teaching. The feedback on Teaching-Learning-Evaluation and on Campus Environment are also obtained online from all the students.

Research:

As research leads to the enrichment of the teachers' knowledge and understanding, the college management encourages the faculty members to carry out original research by providing cash incentives for the publication of research articles in the peer reviewed reputed journals approved by the UGC and for the publication of books with ISBN. A cash incentive of Rs. 1000/- is given for each publication in Web-of Science/Scopus indexed journals and Rs. 500/- for the publications in other UGC CARE List journals. An incentive of Rs. 2000/- isgiven for publication of a book and Rs. 10000/- for patent. Monetary incentives are also given

to the research guides for the guidance and supervision of M.Phil. and Ph.D. scholars pursuing both full-time and part-time research work.

The college publishes an Interdisciplinary referred journal entitled 'Jamal Academic Research Journal (JARJ)' and a Peer reviewed science journal entitled 'Journal of Advanced Applied Scientific Research (JAASR)' to promote research publications among the students and faculty members.

The faculty members are also encouraged to carry out socially relevant research projects, the college management provides a seed money of Rs. 10,000 to Rs.50,000 for each such project.

Faculty members are encouraged to submit research project proposals to various funding agencies such as DST, DBT, UGC, etc. and necessary infrastructure facilities are provided by the college authorities for all the sanctioned projects.

Facilities Created:

DST-FIST funded Common Instrumentation lab has been installed with the name of JAMAL INSTRUMENTATION CENTRE (JAMIC). Four major instruments, FT-IR Spectrometer, BINARY HPLC, FT RAMAN spectrometer and Atomic Absorption Spectrometer, facilities are made available for the usage to Faculty, Research Scholars and Students of Jamal Mohamed College and other neighboring institutes.

Jamal Instrumentation Centre (JAMIC)





Funding:

With a view to utilizing the DST-FIST Funds granted judiciously, a Common Instrumentation Centre was established in the campus. Networking Facilities, E-learning Class Room and equipment's like FT-IR Spectrometer, BINARY HPLC, FT RAMAN spectrometer and Atomic Absorption Spectrometer were purchased, installed and maintained in the common Instrumentation Centre. Besides, books and reference materials were also purchased under the grant received.

It is pertinent to point out that in addition to the DST-FIST fund of Rs. 1,05,75,000/, the college Management has borne an additional expenditure of Rs. 10,96,840.86 for this purchase of instrument mentioned above.

Contact Address: Dr. R. JAHIR HUSSAIN, Head / Coordinator	Mobile No: +91-9443836946
Jamal Mohamed College (Autonomous) No.7, Race Course Road, Khaja Nagar, Tiruchirappalli – 620 020, Tamil Nadu.	Email ID: <u>hssn_jhr@yahoo.com</u>

<u>PART – B</u>

Pro-forma for Report for utilization of FIST support

1. Name of College:

Jamal Mohamed College(Autonomous) Tiruchirappalli - 620020

2. Address for communication:

Dr. S. Ismail Mohideen, Principal Jamal Mohamed College (Autonomous) Tiruchirappalli – 620 020 0431 Phone: 0431-2331135, 2331235 (Mobile: +91-9894113582) 0431–2331035, 2331435 Email ID: principaljmc@ymail.comWebsite: www.jmc.edu

3. Date and Ref. No. of DST Sanction letter:

SR/FST/College-2018-315 (c) dated 22nd July 2019

4. Details of the Grants:

Amount Sanctioned with Date: Rs.110.0 lakh (Rupees One crore and Ten lakh only) on 22nd July, 2019.

Ist **Year** *Amount Received with Date:* Rs. 60.5 lakh (Rupees Sixty Lakh and Fifty Thousand only) on 31st July,2019.

IInd Year *Amount Received with Date:* Rs. 45.25 lakh (Rupees Forty-Five Lakh and Twenty-Five Thousand only) on 19th July 2021 & 23rd July,2021.

	Amount Sanctioned (Rs in Lakhs)						Amount received (Rs in Lakhs)		
Budget Heads	I year	II year	III year	IV year	V year	Total	I year (Amount received on 31.07.2019)	II year (Amount Received 19.07.2021 & 23.07.2021)	
a. Equipment	60.0	32.0	-	-	-	92.0	60.0	32.0	
b. Infrastructure (Books & Renovation of labs)	0.50 (B)	0.50(B) +5.0 (E learning class room)	0.50(B)	0.75 (B)	0.75 (B)	3.0+5.0	0.50 (B)	5.50	
c. Networking	-	7.0	-	-	-	7.0	-	7.0	
d. Maintenance	-	0.75	0.75	0.75	0.75	3.0	-	0.75	
e. Total	60.5	45.25	1.25	1.50	1.50	110.0	60.5	45.25	

5. Equipment Installed:

Total cost of the Equipment is Rs. 1,02,96,704.94 (Rupees One Crore Two Lakhs and Ninety-Six Thousand Seven Hundred Four and Ninety-Four Paisa only). DST has released Rs. 92 Lakhs (Rupees Ninety-Two Lakhs only) for procuring the Equipment and the excess amount of Rs. 10, 96,704.94 (Rupees Ten Lakhs Ninety-six Thousand seven hundred four and ninety-four paisa only) has been contributed by the Management of Jamal Mohamed College, Tiruchirappalli.

S. No.	Name of the Instrument	Date of Order	Date of Delivery	Date of Installation	Cost in INR
1.	MUTIRAM-Bruker of FT RAMAN spectrometer model MULTIRAM.	29/11/2019	18/02/2020	24/11/2020	70, 96,646.86
2	FT-IR Spectrometer (Model ALPHA II, Bruker-Germany)				
3	BINARY HPLC	18.12.2022	26.04.2022	11.05.2022	19,92,838.00
4	Atomic Absorption Spectrometer Model: ICE FIOS 1	18.12.2022	05.05.2022	11.05.2022	12, 07,220.08
	Total				

Details of the expenditure for equipment

a. FT-IR SPECTROMETER ENTIRE UNIT



c. BINARY HPLC ENTIRE UNIT











6. Details of Infrastructure developed:

Total cost for E-learning class room and books purchased (Annexure – I) under the head of Infrastructure is Rs. 5,86,317 (Rupees Five Lakhs eighty-six thousand three hundred and seventeen only). The balance amount of Rs. 13,683 (Rupees Thirteen Thousand six hundred and Eighty-Three only) is adjusted with Networking.

a) E - Learning class room

S. No	Computer Accessories	Number of Items	Amount (In Rs.)
01	Epson EB-148FI Laser Ultra Short Throw	1	
02	Accessories for Projector	3	
03	Ahuja Audio System	8	4,86,050
04	Lenovo AIO Desktop System A-340- 241WL FOE800SSIN	2	


b) **Books purchased**

S. No	Academic Year	Department(s)	Books	Title	Amount (In Rs.)	Grand total (In Rs.)
1	2019 - 2020	Chemistry	6	4	17,793	17,793
1	2020 - 2021	Chemistry	2	2	18,079	32,401
2	2020 - 2021	Physics	10	8	14,322	52,401
1	2021 - 2022	Botany	52	48	25,067	50,073
2	2021 - 2022	Zoology	53	49	25,006	50,075
	Total			111	1,00,267	1,00,267

c. Total expenditure for E-Learning class room and books

S. No.	Purchased E-Learning Class Room and Books	Grand Total (In Rs.)
1	E - Learning Class Room	4,86,050
2	Books Purchased	1,00,267
Total	486050 + 100267	5,86,317

a. E-Learning class room



b. Books purchased



7. Details of Networking:

The amount sanctioned by DST for creating Networking facility in the campus is Rs. 7 lakhs (Rupees Seven Lakhs only). The total expenditure incurred for creating Networking facility is Rs. 7,13,950 (Rupees Seven Lakhs thirteen thousand and nine hundred fifty only). The excess amount Rs. 13,950 (Rupees Thirteen Thousand nine hundred and fifty only) is adjusted from the balance amount sanctioned for infrastructure facility (refer para 2 in point number 5)


Campus is Wi-Fi enabled with 300 MBps broad band for the access by students and research scholars.

S. No.	Purchased Networking	Numbers	Grand Total (in Rs.)			
01	Lenovo Tower Server ST50	01	7,13,950			
02	Lenovo Desktop System – V50t 11HD0022IH	11				
03	Numeric ORFINITI5.0 Kva – 192DC	1				
	Total					

1. Total expenditure for Networking

a. Networking facility





8. Utilization of the facilities created under FIST support:

a. For teaching: (*List the Classroom use of equipment and new experiments introduced, if any*).

Though theoretical courses in spectroscopy are prescribed in the UG and PG Programmes, due to the sophisticated nature and high cost of the FTIR, FT-Raman spectrometer, Binary HPLC and Atomic Absorption Spectrometer bought under DST-FIST support, no class room usage is included. However, the final year students of PG programme, M. Phil. and Ph.D., Scholars are provided access to these instruments under the care and supervision of their guides. Research scholars of the respective departments are trained for individual sample preparation, instrument operation and interpretation of results.

b. For research: (Identify the research programs, including names of groups or individual faculty members, who are using the major equipment (> 5 lakhs) acquired with the FIST support)

Research in Molecular Spectroscopy is undertaken by Dr. R. Raj Muhamed and his research scholar Capt. F. S. Muzammil of Physics department. They make use of the facilities created under DST-FIST support to carry out their research activities. In Chemistry Department, the FTIR Alpha II instrument is more supportive for the research scholars of M.Phil., and Ph.D., programmes. Dr. F. M. Mashood Ahamed and Dr. Syed Ali Padusha of Chemistry Department are working on these instruments and published research papers in the reputed journals. Dr. M. Seeni Mubarak, Dr. A. Jafar Ahamed and Dr. Syed Ali Padusha, Associate Professors of Chemistry are working on Structural determination of Organic molecules, nanomaterials and Inorganic materials respectively. For Botany department the installation of Binary HPLC instrument is more supportive for the research scholars of M.Phil., and Ph.D programmes. Dr. A. Shajahan and Dr. N. Ahamed Sherif of Botany Department are also pursuing research by the equipments mentioned above. In Zoology department, Atomic Absorption Spectrometer (AAS) instrument is used extensively by the research scholars of M.Phil., and Ph.D. programmes. Dr. A.Sadiq Bukhari, Dr. H.E.Syed M.Meeramaideen and Dr. R. Mohamed, Dr. Krishnamoorthy and other faculty members of the science departments are also actively participating in the research activities using the facilities purchased under DST-FIST support. Apart from the publications, five of chemistry faculties Dr. A. Jafar Ahamed, Associate Prof. of Chemistry Dr. N. Mujafarkani, Dr. F.M. Mashood Ahamed, Dr. B. Arifa Farzana and Dr. A. Mushira Banu, Assistant Professors of Chemistry have been granted two Indian patents and one international patents (Annexure – III). 16 patents have been filed using the

facilities procured under DST-FIST support.

9. Details of full length research publications (*in peer-reviewed journals*) during the period under report (Annexure – II)

10. Sponsored research projects in operation during the period under report (please provide name/s of PI/Co-PIs, title of the project, funding agency and total quantum of external support)

The Department of Biotechnology (DBT) has selected five science departments viz., Botany, Chemistry, Mathematics, Physics and Zoology under Star College Scheme - 2020 and sanctioned a grant of Rs.104 lakhs for the period of three years.

Documentation of Traditional Knowledge and grassroots innovations from foot Hills of Pachaimalai and Kolli Hills of Eastern Ghats of Tamil Nadu funded by National Innovation Foundation – DST, Government of India. Principal Investigator: Dr. A. Shajahan, Co-Principal Investigator: Dr. B. Balaguru, Grant: Rs. 4,73,400 (2020- 2021). Soybean crop improvement against drought by using endophytes – DST – SERB Government of India. Principal Investigator: Dr. R. Radhakrishnan Grant: Rs. 8,64,087 (2021- 2024)

11. Utilization of Equipment from outside the College

It has been decided by our college authorities to open up the facilities set up under DST-FIST support to be utilized by researchers from other institutions by paying a nominal fee. PG Students and Research scholars of nearby institutions are working on different research area viz., Environment, material science, phytochemistry, polymers, food and nutraceuticals, and synthetic field permitted to use extensively these instruments.

S.No.	Name of the Institution	Name of The Researcher	No. of Samples Analysed
1.	J.J College of Arts &Science College, Pudukkottai	Dr. Muthukumar	InraRedSpectroscopy-12
2.	Srimad Andavan Arts &Science College, Trichy	Dr. A. Anandan	InraRedSpectroscopy-5
3.	Kanchi Mamunivar Govt Institute For Post Graduate Studies & Research, Pondicherry.	P. Mahalakshmi	Atomic Absorption Spectroscopy- 6
4.	Kanchi Mamunivar Govt Institute For Post Graduate Studies &Research, Pondicherry.	A. Femina	InraRedSpectroscopy-15
5.	Srimad Andavan Arts & Science College., T.V Koil, Trichy	S. Pasupathi	InraRed Spectroscopy -8
6.	J.J College of Arts &Science College, Pudukkottai	K. Rajeswari	InraRed Spectroscopy -5
7.	Srivastham Natural Extracts, Industry	V. Prasanna	HPLC- 6
8.	Holy Cross College	Swathi Kumar	HPLC-1

9.	A.V.V.M Sri Pushpam College, Poondi	N. Syed Nafeez	Atomic Absorption Spectroscopy- 7
10.	A.V.V.M Sri Pushpam College, Poondi	R. Selvamani	FT-Raman-4
11.	A.V.V.M Sri Pushpam College, Poondi	M. Karthick	InraRedSpectroscopy-10
12.	Bishop Heber College, Tiruchirappalli	I.Bentsy Elizabath	InraRed Spectroscopy-5
13.	Arignar Anna Govt. Arts College, Musiri	M. Thirughana Sambantham	FT-Raman -3
14.	Arignar Anna Govt. Arts College, Musiri	M. Pramalatha	FT-Raman -16 SAMPLE
15.	St. Mary's College, Thoothukudi	G. Mary Stephy	FT-Raman -3
16.	Arignar Anna Govt. Arts College, Musiri	R. Sudhakaran	FT-Raman -4

12. Self-Assessment of the impact of FIST support

(*Please specify if any of the following activity emerged/ improved as a consequence of the FIST support:*)

a. New class-room experiments at B.Sc./ M.Sc. or other levels

As the FTIR, FT-Raman spectrometer, Binary HPLC and Atomic Absorption Spectrometer instruments are costly, no experiments involving general usage of UG / PG students are introduced. However, the final year PG students can avail these facilities for their project work and M. Phil and Ph.D. scholars for the research studies.

b. Success of students at national level tests (various PG/Ph.D. entrance tests and tests for JRF etc.)

S.No	Name	Type of	Register	Year	University	Subject
		Test	No			_
01.	Habib Rahman	Ph.D.	2010061002	October -	Bharathidasan	Botany
01.	Habib Kaiman	Entrance Test	2010001002	2020	University	Dotally
02	Ing him folgionall	Ph.D.	2108061007		Bharathidasan	Dotony
02.	Isa bin fakirull almaz	Entrance Test	2108061007	August - 2021	University	Botany
					•	
03.	Mohamed Yasar	Ph.D. Entrance Test	210206100	Feb. 2021	Bharathidasan University	botany
04.	Perumal	Ph.D. Entrance Test	1902061007	Feb. 2019	Bharathidasan University	Botany
07	D 1		FD 11 4000000	F 1 2022	÷	- D
05.	Perumal	CSIR-NET	TN14000903	Feb. 2022	UGC-CSIR	Botany
06.	T. Srinivasan	CSIR-NET	TN11600997	June - 2020	UGC-CSIR	Chemistry
07.	Ashlin raj	Ph.D. Entrance Test	2203461039	Mar. 2022	Bharathidasan University	Zoology
08.	Muhamed	Ph.D.	2203461006	Mar. 2022	Bharathidasan	Zoology
	Munawwar	Entrance Test			University	01
	Mohammed	Ph.D.		Mar. 2022	Bharathidasan	
09.	Shahan	Entrance Test	2203461055		University	Zoology
10	Muhamed	Ph.D		Mar. 2022	Bharathidasan	
10.	Ramshad	Entrance Test	2203461047		University	Zoology
11.	Thivakar	Ph.D.	2202451025	Feb. 2023	Bharathidasan	7 1
10		Entrance Test	2302461036	F 1 0000	University	Zoology
12.	Umar Sherif	Ph.D.	2202461062	Feb. 2023	Bharathidasan	7 1
13.	Mohamed Kalith	Entrance Test Ph.D.	2302461063	Feb. 2023	University Bharathidasan	Zoology
15.	Oli	Entrance Test	2302461028	red. 2025	University	Zoology
14.	Monish	Ph.D.	2302401028	Feb. 2023	Bharathidasan	Zoology
14.	WIOIIISII	Entrance Test	2302461042	100. 2025	University	Zoology
15.	Irfanul Haque	CSIR-NET	KL12034300	June 2022	UGC-CSIR	Zoology
101		0.0111121	35		000000	2001085
16.	Manikandan	CSIR-NET	TN10013300 51	June 2022	87 th Rank	Zoology
17.	Mohamed Salim	SET	51350045	Jan. 2022	KL-SET	Zoology
18.	M. Adam Kani	Ph.D.		Aug. 2022	Bharathidasan	
		Entrance Test	2308071155	Ŭ	University	Chemistry
19.	S. Jayavidya	Ph.D.		Aug. 2022	Bharathidasan	
		Entrance Test	2308071080	_	University	Chemistry
20.	M. Shifana	Ph.D.		Aug. 2022	Bharathidasan	
		Entrance Test	2208071030		University	Chemistry
21.	N. Subash	Ph.D.		Aug. 2022	Bharathidasan	
		Entrance Test	2208071025		University	Chemistry
22.	Nizar Ahamed	Ph.D. Entrance Test	2302061001	Feb. 2023	Bharathidasan University	Botany
23.	M. Jayakumar	Ph.D.		Feb. 2023	Bharathidasan	
	· · · · · · · · · · · · · · · · · · ·	Entrance Test	2302071065		University	Chemistry

c. Any new research project that emerged on the basis of the FIST support

The faculty members of the participating departments (Physics, Chemistry, Botany and Zoology) who are working on Molecular spectroscopy and Structural determination of new molecular entities are expected to submit the research proposals in this academic year to DST and DBT as major research projects by making use of these facilities.

d. Did the newly created facility lead to betterment of quality of research publications -

Yes. Newly created facility accelerated and improved the research quality of publications many six of our faculties have got published high impact factor papers. Apart from the publications, five of chemistry faculties Dr. A. Jafar Ahamed, Associate Prof. of Chemistry Dr. N. Mujafarkani, Dr. F.M. Mashood Ahamed, Dr. B. Arifa Farzana and Dr. A. Mushira Banu, Assistant Professors of Chemistry have granted two Indian patents and one international patents (Annexure – III). 16 patents have filed using the facilities procured under DST-FIST support. (Annexure – II)

e. Any training program/ workshop organized by the department during the period of report, especially those involving the newly created facility)

e (i). Demonstration on working of Binary HPLC

A lecture cum hands on training on HPLC was organized for the faculty members, research scholars and II M.Sc., students of P.G and Research Department of Botany in coordination with the Jamal Mohamed College Instrumentation Center "JAMIC" on 13.05.2022 (13th Friday 2022). The programme began with prayer Quirath rendered by Mr. S. Maheen Abubacker II M.Sc Botany who recited a few verses from the Holy Quran. The workshop was handled by Mr. R. Namashivayam, Waters Technical Engineer, Chennai, Tamil Nadu who explained the working principle of Waters Breeze QS HPLC system, EmpowerTM QS software and binary pump with PDA detector. Dr. N. Ahamed Sherif, Assistant Professor of Botany, Jamal Mohamed College elaborated on the practical aspects of HPLC such as solvent system, column types, sample quality and preparation methods, purging of column and observation of results for scientific interpretation for the research scholars and PG students.





Breeze QS HPLC system with Photodiode Array Detector

•		•
	Make	: Waters pacific Pte. Ltd
	Model No	1525
	Detector	: Photodiode Array Detector (PDA; 2998)



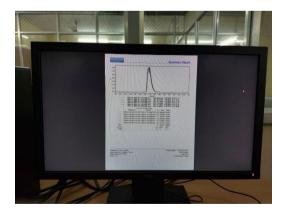
Mr. R. Namashivayam, Waters Technical Engineer installed HPLC system



Technical Engineer explained about the working principle of HPLC system to scholars



Dr. N. Ahamed Sherif, Assistant Professor of Botany explained the uses and importance of HPLC to M.Sc., students



Chromatogram of Caffeic Acid

A lecture cum hands on training on HPLC:

A lecture cum hands on training on HPLC was organized for III B.Sc., students of P.G and Research Department of Botany in association with Jamal Instrumentation Centre "JAMIC" on 09.01.2023 at 9.30 am to 12.30 pm. Dr. N. Ahamed Sherif, Assistant Professor of Botany, Jamal Mohamed College elaborated to students with the practical aspects of HPLC such as solvent system, column types, sample



quality and preparation methods, purging of column and observation of results for scientific interpretation. Through this programme 28 students were benefited. At the end of the programme students acquired knowledge regarding sample preparation, selection of solvent system and elution of sample with reference to retention time.

Two days Hands on Training Programme on "High Performance Liquid Chromatography"

Two days Hands on Training Programme on "High Performance Liquid Chromatography" on 13th & 14th September 2022. The chief guest Dr. Guru Basavaraj elaborated step by step the theoretical and practical aspects of High Performance Liquid Chromatography (HPLC) such as solvent system, column types, sample quality and preparation methods, troubleshooting aspects, purging of column and observation of results for scientific interpretation to students, research scholars and interested faculties of our



college. Through this programme, totally 20 (M.Sc., students -11; Research scholars -6; Teaching faculty -3) participants were benefited.

e (ii). Workshop on FT-IR Spectrometer

The PG & Research Department of Chemistry, Jamal Mohamed College in coordination with the Jamal Instrumentation Center "JAMIC" was organized a One-Day workshop on Fourier Transform Infra-Red Spectrometer (FT-IR spectrometer) on Monday, June 13th 2022. The workshop was inaugurated by Dr. A. Jafar Ahamed, Associate Professor of Chemistry, Jamal Mohamed College. He emphasized on the Principles of Fourier Transform Infra-Red Spectrometer to the students. FT-IR spectrometer is used primarily to detect the functional groups present in the samples through the application of Infra-Red radiation results vibrational motion. The absorption of IR radiation causes excitation of molecules from lower to higher vibrational levels, which is expressed in terms of wavelength or wave number and is plotted against percentage of transmittance. FT-IR takes advantage of identifying different types of bonds present in the molecule with respect to nature of elements and vibrations. Depending upon the modes of vibration and its intensity, specific functional group can be detected using OPUS software. It enables powerful data acquisition, manipulation and interpretation. Dr. M. Purushothaman, Assistant Professor of Chemistry, Jamal Mohamed College provided a step by step proper handling procedure and operation of the software with regards to obtaining the results as well as the appropriate way of managing the instrument. Bruker Alpha II FT-IR instrument presents an opportunity to prepare real-time samples with Diamond ATR and the interpretation of the subsequent data of the sample solutions were analyzed by the software. Furthermore, doubts and queries of the students were addressed by Dr. M. Syed Ali Padusha, Associate professor of Chemistry, Jamal Mohamed College. Totally 55 participants including research scholars benefitted out of this workshop.







e (iii). Demonstration on working of MULTI RAM BRUKER FT-RAMAN Spectrometer

A Seminar on Raman Effect and Its Impact was conducted by the PG & Research Department of Physics, Jamal Mohamed College on 03-03-2022 at Physics Seminar Hall. Dr. M. Jamal Mohamed Jaffar, Associate Professor & Head, Department of Physics, Jamal Mohamed College (Autonomous), Tiruchirappalli welcomed the gathering and introduced the Resource Persons. The seminar was inaugurated by Dr. Gunasekaran. S. TANSA Awardee, Dean, Associate Professor and Head, Department of Physics, St.Peter's University. Dr. M. Selvapandiyan, Associate Professor and Head i/c, Department of Physics, Periyar University PG Extension Centre, Dharmapuri, acted as the resource person and explained the Principles of FT-Raman Spectrometer to the students.

Their operating principle is similar to that of FTIR spectrometer and is based on an interferometer. As the Raman-scattered light enters the instrument, the interferometer selectively modulates the individual spectral components by systematically changing an optical path length difference. The resulting beam of light is recorded by a point detector. FT-Raman is superior to a dispersive instrument in the near-IR region beyond 1000 nm. Commonly, the 1064 nm laser excitation along with germanium or indium gallium arsenide (InGaAs) detector is used. They also offer excellent wavelength accuracy and can potentially combine IR absorption and Raman measurement capacity in single instrument. However, FT-Raman frequently needs to use high laser intensities due to the reduced Raman scattering efficiency at longer wavelengths, which may damage the sample.

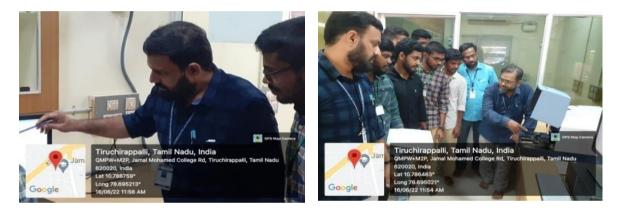
A hands on training program on Multi Ram Bruker FT-Raman Spectrometer was conducted by the PG & Research Department of Physics, Jamal Mohamed College in coordination with the Jamal Mohamed College Instrumentation Center "JAMIC" on Tuesday, June 16th 2022. The workshop was inaugurated by Dr. M. Jamal Mohamed Jaffar, Associate Professor and Head, Department of Physics, Jamal Mohamed College. Dr. A. Ishaq Ahamed, Associate Professor, Department of Physics, Jamal Mohamed College, who explained the Principles of FT-Raman Spectrometer to the students. Dr. A. Abbas Manthiri, Assistant Professor, Department of Physics, Jamal Mohamed College, provided with a step by step guide of proper handling and operation of the software with regard to obtaining the results as well as the appropriate way of managing the instrument. CCl₄ presents an opportunityto prepare real-time solution samples and the interpretation of the subsequent data of the sample solutions were analyzed with the help of the software.



Dr. Gunasekaran. Dean & Head, Department of Physics, St.Peter's University addresses at the inaguration



Dr. M. Selvapandiyan, Head i/c, Department of Physics, Periyar University PG Extension Centre, Dharmapuri speaks on principles of FT Raman spectroscopy




Participants keenly watching the demonstration of working of FT Raman

e (iv) Demonstration on working of Atomic Absorption Spectrometer (AAS)

One-Day workshop on Atomic Absorption Spectrometer (AAS) was conducted by the PG & Research Department Zoology, Jamal Mohamed College in coordination with the Jamal Mohamed College Instrumentation Center "JAMIC" on Tuesday, June 14th 2022. The workshop was inaugurated by Mr. Sheik Umar Sahith, Associate Professor of Zoology, Jamal Mohamed College. He acted as the resource person and introduced the Principles of Atomic Absorption Spectrometry to the students. Atomic Absorption Spectrometry (AAS) is used primarily to detect elements in solution samples through the application of characteristic wavelengths of electromagnetic radiation from a light source. Individual elements will absorb wavelengths differently, and this absorbance are measured against standards. In effect, AAS takes advantage of the different radiation wavelengths that are absorbed by different atoms. Depending upon the light wavelength and its intensity, specific elements can be detected and their concentrations can be measured using the Atomic Absorption Spectrometry software. It enables powerful data

acquisition, manipulation and interpretation. Mr. P A Ashique, Assistant Professor, Department of Zoology, Jamal Mohamed College provided with a step by step guide of proper handling and operation of the software with regards to obtaining the results as well as the appropriate way of managing the instrument. Participants had an opportunity to prepare real-time solution samples and the interpretation of the subsequent data of the sample solutions were analyzed with the help of the software. Further doubts and queries of the students were addressed by Dr. P Rajasekar Assistant Professor, Department of Zoology, Jamal Mohamed College. Mr. Sheik Umar Sahith, Associate Professor of Zoology, explains the working Principles.



One-day workshop on Heavy metal analysis by Atomic Absorption Spectroscopy (AAS)

One-day workshop on Heavy metal analysis by Atomic Absorption Spectroscopy (AAS) was conducted on 03.11.2022 in the PG & Research of Zoology, Jamal Mohamed College (Autonomous), Tiruchirappalli. The session was handled by Mr. C.V.Sudharsan, Lead Customer care Engineer, Thermo Fischer Scientific Company, Chennai. The resource person interacted and



clarified all the queries of the students. 4 Staff Members and 15 Selected students were participated and benefited out of the programme.

Workshop on "Analysis of metals using Atomic absorption spectroscopy" was conducted by PG & Research of Zoology, Jamal Mohamed College (Autonomous),

Tiruchirappalli in association with JAMIC on 21.02.2023. The session was handled by Dr.R.Rajaram, Associate professor, Department of Marine Science, Bharathidasan university, Tiruchirappalli. 43 students including graduates and post graduates were got benefited out of the programme.

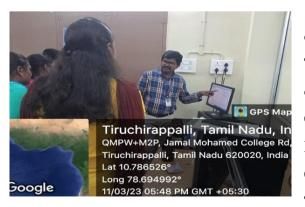


A one-week Certificate Programme on Spectroscopic and Chromatographic Techniques

Jamal Instrumentation Centre (JAMIC) is funded by the Department of Science and Technology, Government of India, under the Scheme - Fund for Improvement of Science and Technology Infrastructure in Higher Education Institutions (DST-FIST) in 2019. A sum of Rupees 110



Lakhs was sanctioned under the above scheme. Through the Scheme, the Centre JAMIC was established and equipped with UV-Visible spectrophotometer, Infrared Spectrometer, Raman Spectrometer, Atomic Absorption Spectrophotometer and High Performance Liquid Chromatography instrument. In addition to that, the College Management has extended generosity towards the complete development of the center.



A one-week certificate Programme on Spectroscopic and Chromatographic Techniques (a hands-on training) was organized by the Jamal Instrumentation Centre (JAMIC) from 09th March 2023 to 13th March 2023. Dr. R. Jahir Hussain, Coordinator, JAMIC welcomed thegathering. The programme was inaugurated by Dr. M. Ghouse Basha, Dean, Faculty of Science, Jamal Mohamed College. The theme of the hands-on training was highlighted by Dr. M. Purushothaman, Organizing Secretary of the certificate programme, meanwhile Dr. A. Sadiq Bukhari, Assistant Professor of Zoology introduced the resource person Dr. D. Saravanan, Coordinator, National Central Instrumentation Facility, National College, Trichy-1 to the august gathering. Dr. D. Saravanan emphasized the role of Analytical Techniques; his talk was informative mainly on instrumentation. Finally, Dr. P. Rajasekar, Deputy Coordinator, JAMIC proposed a vote of thanks.

The Research scholars and students in total 48 participants from Holy Cross College, Bishop Heber College, AVVM Sri Pushpam College and our college (JMC) as well were actively participated. The total participants were divided into four different groups and four parallel Sessions conducted through clustering system with ten sessions. Each day, participants



were able to knew a new learning through sample preparation, instrument operation and



interpretation. The hands-on training on UV-Visible spectrophotometer was handled by Dr. M. Anwar Sathiq and Dr. N. Mujafar Kani Assistant Professors of Chemistry. Principle, sample preparation and interpretation of IR was handled by Dr. K. Loganathan and Dr. M. Purushothaman,

Assistant Professors of Chemistry. FT-Raman Spectrometer, hands-on training was given by

Mr. J. Umar Malik and Dr. A. Abbas Manthiri, Assistant Professors of Physics, Atomic Absorption Spectrophotometer was handled by Dr. A. Sadiq Bukhari and Dr. S. Mohamed Hussain, Assistant Professors of Zoology and High Performance Liquid Chromatography was handled by Dr. N. Ahamed Sherif, Assistant Professor of Botany. All the participants appreciated for the strenuous efforts of



the professors for meticulous planning and arrangement of the programme. Another



remarkable thing mentioned here is the enthusiasm and interest of faculty members showed a manner of clear presentation of technical experience in this event was a lively one. All the participants together with the faculty members have succeeded in their attempts to complete the training here, which

helped to motivate young minds and to create a scientific temper among the student community.

Dr. A. Abbas Manthiri, Assistant Professor of Physics welcomed the gathering in the valedictory function on 13th March 2023. The report of the hands-on training was narrated by Dr. M. Purushothaman, Organizing Secretary of the certificate programme and few of the participants gave feedback that the programme was much beneficial and they were able to understand the working principle, sample preparation separation / spectrum recording along with interpretation of results. Dr. D. I. George Amalarethinam, Bursar and Director of MCA delivered the Valedictory Address. Our College Treasurer Hajee M. J. Jamal Mohamed sahib graced the occasion and distributed the certificates to the participants. Finally, Dr. N. Ahamed Sherif, Assistant Professor of Botany proposed a vote of thanks.



A section of Participants in the inauguration and Valediction programme



13. Is any problem faced in utilization of the grant/facilities?

We tried to procure the instruments HPLC and AAS though GeM portal. Being the government aided college we were not able to register in GeM portal as buyer. Regarding this communication has been sent to DST on 01. 12. 2021, 08. 12. 2021 and 03. 02. 2022. We have not received any reply from DST till the end of the financial year. Hence we place order through open tender by constituting a purchase committee comprising of experts from Bharathidasan University with which the college is affiliated.

A report highlighting the research activities of the College during the period under review may also be provided.

a. Atal Ranking of Institutions on Innovation Achievement (ARIIA) – 2021

Jamal Mohamed College is categorized as 'Band A' institution (Performer) in the category of 'Institutes & Colleges (Govt. and Govt. aided)' in Atal Ranking of Institutions on Innovation Achievement (ARIIA) 2021 announced on 29th December 2021.

<i>b</i> .	The institution provides seed money for research and the following faculty members
	from DST FIST participating departments were selected for the seed moneyscheme.

S. No	Name of the teacher getting seed money	The amount of seed money (in Rs.)	Year of receiving grant
1	Dr. N. Ahamed Sherif Assistant Professor, Department of Botany	10,000	2020 - 2021
2	V.C. Archana Assistant Professor, Department of Fashion Technology & Costume Designing	10,000	2020 - 2021
3	Dr. R. Radhakrishnan Assistant Professor, Department of Botany	10,000	2020 - 2021
4	Dr. N. Mujafarkani Assistant Professor, Department of Chemistry	10,000	2020 - 2021
5	Dr. M. Angel Assistant Professor, Department of Nutrition & Dietetics	10,000	2020 - 2021
6	Dr. N. Asiffa Jabeen Assistant Professor, Department of Nutrition & Dietetics	10,000	2020 - 2021
7	Dr. M. Meeramaideen Assistant Professor, Department of Zoology	10,000	2021 - 2022
8	Dr. B. Arifa Farzana Assistant Professor, Department of Chemistry	10,000	2021 - 2022
9	Dr. A. Mushira Banu Assistant Professor, Department of Chemistry	10,000	2021 - 2022
10	Dr. S. S. Syed Abuthahir Assistant Professor, Department of Chemistry	10,000	2021 - 2022
11	Ms. B. Rajalakshmi Assistant Professor, Department of Nutrition & Dietetics	10,000	2021 - 2022
12	Dr. F. M. Mashood Assistant Professor, Department of Chemistry	10,000	2021 - 2022

13	Dr. A. Asrar Ahamed	10,000	2021 - 2022
	Assistant Professor, Department of Chemistry		
14	Dr. B. Balguru	10,000	2021 - 2022
	Assistant Professor, Department of Botany		
15	Dr. K. Sheik Fareeth, Assistant Professor, Department of Social Work	7,500	2021 - 2022
16	Assistant Professor, Department of Social Work Dr. S. Rajeswari	7,500	2021 - 2022
10	Assistant Professor, Department of Social Work	7,500	2021 2022
17	Dr. A. Prasanna	6,000	2021 - 2022
	Assistant Professor, Department of Mathematics		
18	Dr. S. Mohamed Rabeek	7,500	2021 - 2022
	Assistant Professor, Department of Chemistry		
19	Dr. H. Mohamed Kasim Shiet	7,500	2021 - 2022
	Assistant Professor, Department of Chemistry		
20	Dr. M. Sirajudeen	6,000	2021 - 2022
	Assistant Professor, Department of Commerce		
21	Dr. P. A. Ashique	7,500	2021 - 2022
	Assistant Professor, Department of Zoology		
22	Dr. R. Abdul Vahith	7,500	2021 - 2022
	Assistant Professor, Department of Chemistry		
23	Dr. S. Shek Dhavud	20,000	2021 - 2022
	Assistant Professor, Department of Physics		
24	Dr. J. Sebastin Raj, Asst. Prof. of Biotechnology	25,000	2022 - 2023
25	Dr. N. Reehana, Asst. Prof. of Microbiology	15,000	2022 - 2023
26	Dr. K. Gobalan, Asst. Prof. of Biotechnology	17,000	2022 - 2023
27	Dr. K. Mohamed Rafi, Asst. Prof. of Botany	15,000	2022 - 2023
28	Dr. P.Rajasekar, Asst. Prof. of Zoology	20,000	2022 - 2023
29	A. Swedha, Asst. Prof. of Microbiology	15,000	2022 - 2023
30	Mr. A. Abdul Wahid, Asst. Prof. of Arabic	25,000	2022 - 2023
31	Dr. A. Samsathbegum, Asst. Prof. of Chemistry	18,000	2022 - 2023
32	Dr. R. Arulnangai, Asst. Prof. of Chemistry	15,000	2022 - 2023
33	A.R. Nilofar Sulthana Asst. Prof. of Fashion Technology and Costume Designing	15,000	2022 - 2023
34	Dr. M. Habeebur Rahman, Asst. Prof. of	10,000	2022 - 2023
	Commerce 25		

c. No of ongoing research projects per teacher funded by government and non-government agencies during the period.

Documentation of Traditional Knowledge and grassroots innovations from foot Hills of Pachaimalai and Kolli hills of Eastern Ghats of Tamil Nadu funded by National Innovation Foundation – DST, Government of India. Principal Investigator: Dr. A. Shajahan, Co-Principal Investigator: Dr. B. Balaguru, Grant: Rs. 4,73,400 (2020- 2021). Soybean crop improvement against drought by using endophytes – DST – SERB Government of India. Principal Investigator: Dr. R. Radhakrishnan Grant: Rs. 8,64,087 (2021- 2024)

S. No	Name of the Investigator	Amount sanctioned (in INR)	Funding Agency	Duration of the year
1	Dr. A. Shajahan Assistant Professor, Department of Botany	4,73,400	NIF-DST	2020 - 2022
2	Dr. R. Radhakrishnan Assistant Professor, Department of Botany	8,64,087	DST-SERB	2021 - 2024

- d. Hands on experiments being conducted and invited lectures
- Analytical Separation Techniques on 28-05-2020, Conducted by Dr. V. M. Biju, Associate Professor, Department of Chemistry, National Institute of Technology, Tiruchirappalli.
- A Virtual internship programme on Principle and Instrumentation of IR spectroscopy on 24-06-2020 to 26-06-2020(Three Days), Conducted byDr.
 P. Kalimuthu, Assistant Professor, Department of Chemistry, Gandhigram Rural Institute- Deemedto be University, Dindigul.
- **3. A Virtual internship programme on the applications of Avagdro software** conducted by Dr. M. Arunachalam, Assistant Professor, Department of Chemistry, Gandhigram Rural Institute- Deemed to be University, Dindigul.
- 4. A Virtual internship programme on the applications of Chemdraw software conducted by Dr. M. Seenivasa Perumal, Assistant Professor, Department of Chemistry, Gandhigram Rural Institute- Deemed to be University, Dindigul.
- 5. A Virtual internship programme on Principle and Instrumentation of UV Visible spectroscopy conducted by Dr. P. Kalimuthu, Assistant Professor, Department of Chemistry, Gandhigram Rural Institute- Deemed to be University, Dindigul.
- 6. SPSS, conducted by Dr. M. Balasubramanian, Assistant Professor of Statistics, Periyar E.V.R College, Tiruchirappalli, on 17-02-2021 & 18-02-2021(Two Days).

- Hands on Training Programme on Maple Software conducted by Mr. Mohamed Aslam Ameer Hamja, Data Science Enthusiast, Mindzcube, Bangalore & Dr. S. Mohamed Yusuff Ansari, Assistant Professor of Mathematics, Jamal Mohamed College, Tiruchirappalli, on 11-01-2021.
- **8. Herbal Product Preparation** Dr. M. Arumugam, Head, Dept. of Botany, JJ College of Arts and Science, Pudukkottai on 20-11-2021.
- **9. An overview of UV-Visible Spectroscopy:** Applications in Day to Day Life- Dr. D. Suresh, Assistant Professor, School of Chemical and Biotechnology, SASTRA Deemed University, Thanjavur on 04-12-2021.
- Instrumentation of UV-Visible & IR Spectroscopy Dr. A. Kosiha & Dr. M. Devenderan, Asst. Professor of Chemistry & Scientific Officer, VELS Institute of Science and Technology, Chennai.
- **11. Phytochemistry and its application -** Dr. N. Palaniyappan, Material Chemistry, RMIT University, Melbourne, Australia, delivered a lecture on 08.07.2020.
- **12. Analytical separation techniques -** Dr. V. M. Biju, Associate Professor of Chemistry, National institute of technology, Tiruchirappalli, delivered a lecture on 28.05.2020.
- **13. Strategies to identify medicinally potent compounds from plants -** Dr. V. S. Pragadheesh, Scientist, CSIR-CIMAP, Bangalore, delivered a lecture on 17.06.2020.
- Applications of sagemath software Dr. P. S. Srinivasan, Associate Professor of Mathematics, Bharathidasan University, Trichy delivered a lecture on 22. 09. 2020 and 23[.] 09. 2020.
- **15. A lecture cum hands on training on HPLC** was organized P.G and Research Department of Botany in association with Jamal Instrumentation Centre on 09.01.2023.
- 16. Two days Hands on Training Programme on "High Performance Liquid Chromatography" on 13th & 14th September 2022. The chief guest Dr. Guru Basavaraj.
- **17.** A One-Day workshop on **Fourier Transform Infra-Red Spectroscopy was** organized by PG & Research Department of Chemistry, Jamal Mohamed College in coordination with the Jamal Instrumentation Center "JAMIC" on 13th June 2022.
- **18. Demonstration on working of MULTI RAM BRUKER FT-RAMAN Spectrometer** was conducted by the PG & Research Department of Physics, Jamal Mohamed College on 03-03-2022.
- **19. One-Day workshop on Atomic Absorption Spectrometer (AAS)** was conducted by the PG & Research Department Zoology, Jamal Mohamed College in coordination with the Jamal Mohamed College Instrumentation Center "JAMIC" on Tuesday, June 14th 2022.

- 20. One-day workshop on Heavy metal analysis by Atomic Absorption Spectroscopy (AAS) was conducted on 03.11.2022 in the PG & Research of Zoology, Jamal Mohamed College (Autonomous), Tiruchirappalli.
- **21.** Workshop on "Analysis of metals using Atomic absorption spectroscopy" was conducted by PG & Research of Zoology, Jamal Mohamed College (Autonomous), Tiruchirappalli in association with JAMIC on 21.02.2023.
- 22. A one-week certificate Programme on Spectroscopic and Chromatographic Techniques (a hands-on training) was organized by the Jamal Instrumentation Centre (JAMIC) from 09th March 2023 to 13th March 2023.

Annexure – I

Details of Books purchased

I.(i). Details of Books purchased during in the financial year 2019-2020

S.NO	Access No.	Title	Auth or	Price (In Rs.)
01	52000699	Physical Methods in Inorganic Chemistry	Drago, RussellS	236.00
02	52000700	Physical Methods in Inorganic Chemistry	Drago, RussellS	236.00
03	52000701	Spectrometric Identification of Organic compounds	Silverstein, RobertM	624.00
04	52000702	Infrared and Raman Spectra of Inorganic and Coordin	Naamoto, Kazuo	7648.50
05	52000703	Infrared and Raman Spectra of Inorganic and Coordin	Naamoto, Kazuo	7648.50
06	52000704	Instrumental Methods of Chemical Analysis	Chatwal, Gurdeep R	1400.00
Total an	17,793.00			

I.(ii). Details of Books purchased during in the financial year 2020-2021

S.NO	Access No.	Title	Author	Price
				(In Rs.)
01	52000705	Practical raman Spectroscopy	Browley,H.J	7321.28
02	52000706	Surface Infrared and Raman Spectrocsopy: Methods	Suetaka,W	10757.7 2
03	52000707	IR and Raman Spectroscopy: Principles and Spectral I	Larkin,Peter j	7987.20
04	52000708	Molecular Structure and symmetry	Veera Reddy,K	799.20
05	52000709	Molecular Symmetry and Spectroscopy	Bunker,PhilipR	1080.00

06	52000710	Molecular Symmetry and Spectroscopy	Bunker,PhilipR	1080.00
07	52000711	Biomolecules	Devasena,T	176.00
08	52000712	Biomolecules	Devasena,T	176.00
09	52000713	Introduction to Magnetic Resonance Spectroscopy ES	Sathyanarayana, D N	796.00
10	52000714	Molecular and Atomic Spectroscopy	Wilfred Sugumar,R	476.00
11	52000715	Molecular Model ling and Drug Design	Anand Solomon,K	1276.00
12	52000716	Theoretical Spectroscopy	Mohan,S	476.00
Total an	nount for financia	al year 2020-2021	•	32,401.00

I.(iii). Details of Books purchased during in the financial year 2021-2022

S.NO	Access No.	Title	Author	Price (In Rs.)
01	52000742	Biophysics: Principles and Techniques	Subramanian, M A	340.00
02	52000743	Horticulture	Sheela, V.L	280.00
03	52000744	Pharmacognosy	Roseline, A	760.00
04	52000745	Research Methods: Tips and Techniques	Vijayalakshmi, G	200.00
05	52000746	Scientific Thesis Writing and Paper Presentation	Gurumani, N	600.00
06	52000747	Vermitechnology	Mary Violet Christy, A	316.00
07	52000748	Essence of Horticulture	Patil, M.S	476.00
08	52000775	Textbook of Botany Angiosperms	Pandey, B.P	520.00
09	52000776	College Botany	Pandey, B P	399.20
10	52000777	Botany for Degree Students	Pandey, B P	440.00
11	52000778	Botany for Degree Students Fungi	Vashishta, B R	440.00
12	52000779	Botany for Degree Students	Pandey, B P	420.00
13	52000780	Embryology of Anigiosperms	Bhojwani, S S	360.00

37	52000804	Textbook of Plant Ecology	Shukla, R.S	340.00
36	52000803	Genetics	Stansfield, William D	320.00
35	52000802	Fundamentals of Plant Physiology	Jain, V.K	420.00
34	52000801	Botany for Degree Students	Pandey, B.P	428.00
33	52000800	Modern Practical Botany	Pandey, B.P	300.00
32	52000799	Mineral Nutrition of Plants	Sood, B.S	476.00
31	52000798	Soil Microbiology	Rao, Subba	476.00
30	52000797	Taxonomy of Angiosperms	Pandey, B P	300.00
29	52000796	Botany for Degree Students PTeridophyta	Vashishta, P C	460.00
28	52000795	Botany for Degree Students Algae	Vashishta, B R	440.00
27	52000794	Plant Physiology	Pandey, S.N	440.00
26	52000793	Textbook of Botany	Pandey, S.N	460.00
25	52000792	Fundamentals of Plant Physiology	Jain, V.K	420.00
24	52000791	Plant Anatomy	Pandey, B P	300.00
23	52000790	Botany for Degree Students Gymnosperms	Vasishta, P C	399.20
22	52000789	Botany for Degree Students Plant Physiology and Metabolism	Pandey, B P	212.00
21	52000788	Botany for Degree Students Plant Anatomy and Embryology	Pandey, B P	260.00
20	52000787	Botany for Degree Students Plant Ecology and Taxonomy	Pandey, B.P	260.00
19	52000786	Botany for Degree Students	Pandey, B.P	316.00
18	52000785	Pest Control in Gardenng Plants	Aggarwal, B.S	316.00
17	52000784	Devlins Exercises in Plant Physiology	Devlin, Robert M	396.00
16	52000783	Plant Biotechnology	Hussain, Anwar	1196.00
15	52000782	Plant Virology	Hull, Roger	3199.60
14	52000781	Principles of Environmental Science: Inquiry and Applications	Cunningham, William P	1596.00

38	52000805	Textbook of Botany Angiosperms	Pandey, B.P	520.00
39	52000806	Objective Horticulture	singh, Neeraj Pratap	360.00
40	52000807	Biodiversity	William, M.N	580.00
41	52000808	Molecular Biology	Rastogi, S C	316.00
42	52000809	Bioinorganic Chemistry	Hussain Reddy, K	319.00
43	52000810	Principles and Procedures of Plant Protection	Chattopadhyay, S B	460.00
44	52000811	Wings of Fire: An Autobiography	Abdul Kalam, A P J	360.00
45	52000812	Wings of Fire: An Autobiography	Abdul Kalam, A P J	360.00
46	52000813	Wings of Fire: An Autobiography	Abdul Kalam, A P J	360.00
47	52000814	Wings of Fire: An Autobiography	Abdul Kalam, A P J	360.00
48	52000815	Wings of Fire: An Autobiography	Abdul Kalam, A P J	360.00
49	52000816	Fundamentals of Plant Physiology	Jain, V.K	420.00
50	52000817	Textbook of Plant Ecology	Shukla, R.S	340.00
51	52000818	Textbook of Botany Angiosperms	Pandey, B.P	520.00
52	52000819	Practical Botany	Bendre, Ashok M	150.00
53	52000717	Animal Biotechnology	Gupta, P K	540.00
54	52000718	Animal Behaviour	Mathur, Reena	540.00
55	52000719	Arthropoda	Kotpal, R L	144.00
56	52000720	Biotechnology and Genomics	Gupta, P K	452.00
57	52000721	Coelenterata	Kotpal, R L	108.00
58	52000722	Coelenterata	Kotpal, R L	108.00
59	52000723	Life science	Pushkar, Kumar	544.00
60	52000724	Life science	Pushkar, Kumar	544.00
61	52000725	Solved Papers Life Sciences	Editorial Board Pratiyogita Darpan	176.00
62	52000726	Developmental Biology	Sastry, K V	300.00

63	52000727	Developmental Biology	Sastry, K V	300.00
64	52000728	Echinodermata	Kotpal, R.L	108.00
65	52000729	Echinodermata	Kotpal, R L	108.00
66	52000730	Helminthes	Kotpal, R L	108.00
67	52000731	Helminthes	Kotpal, R L	108.00
68	52000732	Immunology	Lal, S S	500.00
69	52000733	Invertebrates Zoology	Kumar, Rajesh	476.00
70	52000734	Invertebrates Zoology	Kumar, Rajesh	476.00
71	52000735	Minor Phyla	Kotpal, R L	108.00
72	52000736	Invertebrates	Kotpal, R L	612.00
73	52000737	Invertebrates	Kotpal, R L	612.00
74	52000738	Porifera	Kotpal, R L	72.00
75	52000739	Porifera	Kotpal, R L	72.00
76	52000740	Practical Zoology (Invetebrate)	Kotpal, R L	364.00
77	52000741	Protozoa	Kotpal, R L	156.00
78	52000749	Bioinstrumentation	Veerakumari, L	336.00
79	52000750	Open Secret for the cracking the Civil services Examination	Kumar, Ashok	200.00
80	52000751	GATE 2022 Life Sciences Solved Papers 2000-2021	Kumar, Prabhanshu	476.00
81	52000752	Handbook of Economic Zoology	Ahsan, Dr. Jawaid	140.00
82	52000753	Biostatistics	Rastogi Veer Bala	476.00
83	52000754	Zoology	Miller, Stephen A	1596.00
84	52000755	Animal Feeding and Nutrition	robbins, T	956.00
85	52000756	Parker and Haswell Textbook of Zoology Invertabrates	Rastogi, Veer Bala	796.00
86	52000757	Parker and Haswell Textbook of Zoology Invertabrates	Rastogi, Veer Bala	796.00
87	52000758	Biology of Chordates	Pandey, B N	796.00
88	52000759	Biology of non-Chordates	Mandal, Fatik Baran	520.00
89	52000760	Foundations of Embryology	Carlson, Bruce M	876.00
90	52000761	Research Methodology: Concepts and Cases	Chawla, Deepak	520.00

91	52000762	Dairy Cattle Feeding and Management	etgen, William M	636.00
92	52000763	Bioinformatics	Hodgman, Charlie	420.00
93	52000764	Excellent communicative English	Khera, Vijay Laxmi	440.00
94	52000765	Zoology for Degree Students	Agarwal, V.K	348.00
95	52000766	Zoology for Degree Students	Agarwal, V K	399.00
96	52000767	Zoology for Degree Students	Agarwal, V.K	420.00
97	52000768	Zoology for Degree Students	Agarwal, V K	399.00
98	52000769	Zoology for Degree Students	Agarwal, V K	680.00
99	52000770	Cell Biology	Verma, P S	600.00
100	52000771	Invertebrate Zoology	Jordan, E L	680.00
101	52000772	Chordate Zoology	Jordan, E L	520.00
102	52000773	Modern Zoology	Balwan, Dr. Wahied KHawar Balwan	1916.00
103	52000774	Primer of Biostatistics	Glantz, Stanton A	956.00
104	52000820	Textbook of Zoology	Ghose, K.C	280.00
105	52000821	Solved Papers Life Sciences	Editorial Board Pratiyogita Darpan	192.00
Total a	amount for fi	nancial year 2021-2022		50,073.00

Annexure - II

Publications (Scopus indexed)/Patents, if any

(i) Department of Botany

- 1. M. Ghouse Basha, 2021, Biocidal chitosan-magnesium oxide nanoparticles via a green precipitation process, Journal of Hazardous Materials. Volume 411, 5 June 2021, 124884,https://doi.org/10.1016/j.jhazmat.2020.124884.
- 2. H. Syed Jahangir, 2020, Green Synthesis, Characterization and Antibacterial Studies of Silver (Ag) and Zinc Oxide (Zno) Nanoparticles, Journal of pure and applied microbiology, J Pure Appl Microbiol. 2020;14(3):1999-2008 Article Number: 6199 https://doi.org/10.22207/JPAM.14.3.39.
- 3. H. Syed Jahangir, 2021, Biodegradation and Characterization of Streptomyces sp. (JMCACA3) from Acid Corroded Iron Plate, Current Microbiology, DOI: 10.1007/s00284-021-02374-3
- 4. N. Ahamed Sherif, 2020, DNA barcoding and genetic fidelity assessment of micro propagated *Aenhenrya rotundifolia* (Blatt.) C.S. Kumar and F.N. Rasm.: a critically endangered jewel orchid, Physiology and Molecular Biology of Plants, December 2020, Physiology and Molecular Biology of Plants 26(12) DOI:10.1007/s12298-020-00917-9.
- 5. R. Radhakrishnan, 2020, Combined *in vitro* and *in silico* approach to evaluate the inhibitory potential of an underutilized allium vegetable and its pharmacologically active compounds onmultidrug resistant Candida species, Saudi Journal of Biological Sciences, https://doi.org/10.1016/j.sjbs.2020.11.082
- 6. Ramalingam Radhakrishnan, An Update on Biosynthesis and regulation of carotenoids in plants. South African Journal of Botany.140:290-302 DOI:<u>10.1016/j.sajb.2020.05.015</u>
- Aslam, A., & Shajahan, A. (2021). An mproved liquid Culture System for Efficient Shoot Multiplication in Aerva lanata (L.) Juss. Ex Schult. Plant Tissue Culture and Biotechnology, 31(1), 35–42. https://doi.org/10.3329/ptcb.v31i1.54109
- 8. Ghouse Basha, M. 2021. Direct plant regeneration from mature nodal explants of Andrographis echioides (1.) Nees a valuable medicinal plant, Plant Archives Vol. 21, 1, 2021 pp. 1842-1848
- 9. Shajahan, A , 2021. Calcium-alginate coated synthetic seed production, storage and assessment of genetic stability in (L.) Willd., Vegetos . 1-7 DOI: <u>10.9734/ijpss/2021/v33i1830594</u>
- 10. Radhakrishnan R, Influence of Endophytic Bacterium, Cellulosimicrobium sp. FRR2 on Plant Growth of Amaranthus campestris L. and Bacterial Survival at Adverse Environmental Conditions. J Pure Appl Microbiol. 2021;15(4):2288-2294. doi: 10.22207/JPAM.15.4.51
- Vidya N, Saravanan K, Halka J, Kowsalya K, Preetha J.S.Y, Gurusaravanan P, Radhakrishnan R, Nanthini U.A.R and M. Arun. 2021. An insight into in vitro strategies for bioproduction of isoflavones. Plant Biotechnology Reports 15, 717-740 DOI: 10.1007/s11816-021-00711-3
- 12. Ramalingam Radhakrishnan, 2021. An endophyte Paenibacillus dendritiformis strain APL3 promotes Amaranthus polygonoides L. sprout growth and their extract inhibits, food-borne pathogens.Plant science today 8(1):941-947. doi.org/10.14719/pst.2021.8.4.1259
- 13. Ghouse Basha, M. (2021). Floristic study on angiosperms surrounding the medavakkam lake, Chengalpattu district, tamil nadu, india. Plant archives. 21(1).271. doi.org/10.51470/PLANTARCHIVES
- Balaguru, B. 2021. Solanum pulneyensis Soosairaj, sp. nov. (Solanaceae) from Palani Hills National Park of Tamil Nadu, India, ADANSONIA 43 (21) - PAGES 235-240 DOI:10.5252/adansonia2021v43a21

- 15. Sathishkumar, R., 2021. In vitro assessment of antioxidant and anticancer activities of Capparis zeylanica L. leaf extracts against human breast cancer (MCF -7) International Journal of Botany Studies, 6(6):1301-1305. DOI
- 16. Ghouse Basha, M. and Mahaboob Khan Shareef Khan, 2022. In vitro regeneration of shoot and roots of the wild folkloric medicinal plant Ammannia baccifera L. via indirect organogenesis from leaf explant cultures, Research Journal of Biotechnology, 17(3) 48-54
- 17. Sathish Kumar, R., 2022. Phytochemical analysis and in vitro cytotoxic assay of *Capparis zeylanica* L. fruit extract. Zeichen Journal. 8(4): 305-314
- 18. Dr.Ghouse Basha.,2022. Invitro regeration of shoot and root of the wild folkloric medicinal plant ammannia baccifera L.. Research Journal of Biotechnology. 2278-4535.
- 19. A.Shajahan.,2022. Calcium-alginate coated synthetic seed production, storage and assessment of genetic stability in Alpiniagalanga (L.) Willd. Vegetos (sprimger).527-533.DOI https://link.springer.com/article/10.1007/s42535-021-00314-x
- Dr. K. Mohamed Rafi.,2022. Pharmacological and Phytochemical Investigation of Chloroxylon swietenia DC. Research Journal of Agricultural Sciences An International Journal. 0976-1675.
- 21. Dr. K. Mohamed Rafi.,2022. In vivo degradation of polyethylene terephthalate using microbial isolates from plastic polluted environment. Chemosphere. 0045-6535.
- 22. B.Balaguru.,2022. Theriophonum blumei (Araceae), a new species from Tamil Nadu, India. Nordic journal of Botany. <u>https://onlinelibrary.wiley.com/doi/abs/10.1111/njb.03612</u>
- 23. Dr. N. Ahamed Sherif.,2023. Phytochemical and pharmacological potential of the genus Plectranthus A review. South African Journal of Botany.

(ii) Department of Chemistry

I. Publications

- 1. Syed Ali Padusha and Mashood Ahmad, (2022) Molecular Structure determination, spectroscopic, quantum computational studies and molecular docking of 4-(E)-[2-(benzylamino)phenylimino) methyl-2] ethoxy phenol. http://doi.org/10.1080/07391102.2022.2052354
- 2. F. M. Mashood Ahmad, (2022) Structural, vibrational spectroscopy, molecular docking, DFT studies and antibacterialactivity of (E)-N1-(3-chlorobezylidene) benzene-1,2-diamine. https://doi.org/10.1080/07391102.2022.2106516
- 3. M. Mohamed Sihabudeen, 2021, Seasonal Variations in Physicochemical Parameters of Groundwater near Thamirabharani River Band in Tirunelveli District, Tamilnadu, India, International Journal of Biology, Pharmacy and Allied Sciences.; 10(11): 289-295. https://doi.org/10.31032/IJBPAS/2021/10.11.1025.
- 4. M. Mohamed Sihabudeen, 2021, Study of Heavy metal pollution in ground water near proximity of Thamirabharani River, Tamilnadu, India, International Journal of Biology, Pharmacy and Allied Sciences.; 10(11): 296-304.

https://doi.org/10.31032/IJBPAS/2021/10.11.1026 025.

- 5. Jafar Ahamed, 2022, Synthesis and effective performance of Photocatalytic and Antimicrobial activities of *Bauhinia tomentosa* Linn plants using of gold nanoparticles, Optical Materials, 123, 111945, <u>https://doi.org/10.1016/j.optmat.2021.111945</u>.
- 6. Jafar Ahamed, 2021, Facile synthesis and characterization of W-doped TiO₂ nanoparticles:
- 7. Promising anticancer activity with high selectivity, Inorganic Chemistry Communications, <u>120</u>, 108140, <u>https://doi.org/10.1016/j.inoche.2020.108140</u>
- 8. M Syed Ali Padusha, 2021, Synthesis, Characterization, Crystal structure of 4-(4-Bromophenyl)-2,6- dimethyl-1,4-dihydro-pyridine-3,5-dicarboxylic acid diethyl ester: Hirshfeld

surface analysis and DFT calculations, Egyptian Journal of Chemistry, doi. 10.21608/EJCHEM.2021.74007.3667.

- 9. M Syed Ali Padusha November 2021, Synthesis, crystal structure, DFT calculations and antimicrobial activity of 4-(4-Fluoro-phenyl)-2,6-dimethyl-1,4-dihydro-pyridine-3,5-dicarboxylic acid diethyl ester Egyptian Journal of Chemistry 10.21608/EJCHEM.2021.74007.3667
- 10. M Syed Ali Padusha, 2022 Spectroscopic analysis, DFT studies and molecular docking of2,3dichloro-benzylidine-(2-trifluoromethyl-phenol)-amine, Vietnam J. Chem.,<u>60(1)</u>, 2022,49-69, https://doi.org/10.1002/vjch.202100077
- 11. Zahir Hussain. 2021, Antimicrobial and antioxidant activity of *Andrographis echioides (L.) Nees* extracts. International Journal of Biology, Pharmacy and Allied Sciences, 10(11): 01-15, <u>https://doi.org/10.31032/IJBPAS/2021/10.11.1001</u>.
- 12. Zahir Hussain November, 2021, Antimicrobial and antioxidant activity of *Anisomelesmalabarica (L.) R. Br* extracts. International Journal of Biology, Pharmacy and Allied Sciences, 10(11): 16-30, <u>https://doi.org/10.31032/IJBPAS/2021/10.11.1002</u>.
- S. K. Periyasamy 2021, Evaluation of Antimicrobial and Antioxidant activities of selected medicinal plants, Bulletin of Environment, Pharmacology and Life Sciences, <u>341</u>, 1, 117340. <u>https://doi.org/10.1016/j.molliq.2021.117340.</u>
- S. K.Periyasamy, May 2022, Molecular Docking Analysis for the Identification of Bioactive Compounds Against Urolithiasis (Hyperoxaluria), ORIENTAL JOURNAL OF CHEMISTRY., 38(2), 336-342. <u>http://dx.doi.org/10.13005/ojc/380214</u>.
- 15. S. S. Syed Abuthahir, 2021, Corrosion inhibition of mild steel in 0.5M H₂SO₄ solution by plant extract of Annona Squamosa, Asian Journal of Chemistry, 33(9), 2219-2228, <u>https://doi.org/10.14233/ajchem.2021.23386.</u>
- S. S. Syed Abuthahir, 2021, Inhibition of mild steel corrosion in 0.5 M sulfuric acid by an aqueous extract of leaves of Tectona grandis L. Plant, <u>International Journal of corrosion and scale inhibition</u>, <u>10.17675/2305-6894-2020-10-4-10</u>.
- 17. S. Syed Abuthahir, 2021, Corrosion inhibition effect of 2-[(2-Mercapto phenylimino) methyl] benzoic acid for mild steel in simulated concrete pore solution, International Journal of Biology, Pharmacy and Allied Sciences, 10(11): 198-215. , https://doi.org/10.31032/IJBPAS/2021/10.11.1015
- S. S. Syed Abuthahir, 2021, Inhibition of corrosion of carbon steel in hydrochloric acid by aqueous leaves extract of OxalisCorniculata Linn (OCLP), <u>International Journal of</u> Biology, Pharmacy and Allied Sciences, 10(11): 216-232 ,<u>https://doi.org/10.31032/IJBPAS/2021/10.11.1016</u>
- 19. S. S. Syed Abuthahir, 2021, Study of heavy metal pollution in ground water near proximity of Thamirabharani River, Tamil Nadu, India, <u>International Journal of Biology</u>, Pharmacy and Allied Sciences, 10(11): 296-304, <u>https://doi.org/10.31032/IJBPAS/2021/10.11.1026</u>.
- 20. S. S. Syed Abuthahir, 2021, Corrosion inhibition of carbon steel using dipropyl sulphide as inhibitor system insulphuric acid solution, Asian Journal of Chemistry, 33(12), 3115-3122, https://doi.org/10.14233/ajchem.2021.23515
- 21. S. S. Syed Abuthahir, 2021, Corrosion inhibition effect of an aqueous extract of *Oxalis Acetulosa* plant leaves on mild steel immersed in 1M Hydrochloric Acid, <u>InternationalJournal of</u>Biology, Pharmacy and Allied Sciences, 10(11): 1478-1496, <u>https://doi.org/10.31032/IJBPAS/2021/10.11.1128</u>.
- S. S. Syed Abuthahir, 2021, Corrosion Resistance of Carbon Steel Immersed in Simulated Concrete Pore Solution in the Presence of Amino Benzoic Acid, Biosc.Biotech.Res.Comm. 14 (07), 481-488. doi: <u>http://dx.doi.org/10.21786/bbrc/14.7.99</u>
- 23. M. Syed Ali Padusha, 2020, Synthesis, quantum chemical calculations and molecular docking studies of 2- ethoxy-4[(2-trifluromethyl-phenylimino)methyl]phenol,Molecular Physics,<u>https://doi.org/10.1080/00268976.2020.1781945.</u>

- 24. M. Syed Ali Padusha1, (2020). Synthesis, Characterization and Antimicrobial Studies Ofsome Azomethine Compounds Derived Via Schiff Base Condensation Chemistry . *Journal of Natural Remedies*, 21(7(S2), 84-100.
- 25. R.Abdul Vahith, 2021, Spilanthes acmella leaves extract for corrosion inhibition in acidmedium, Coatings– MDPI,<u>https://doi.org/10.3390/coatings11010106</u>
- 26. R. Mohamed Abdul Vahith , 2021, *Spilanthes acmella*Leaves Extract for Corrosion Inhibition in Acid Medium, Coatings – MDPI, Coatings 11, 106.https://doi.org/10.3390/coatings11010106
- 27. M. Mohamed Sihabudeeen., 2020, Influence of physico chemical parameters on potability of ground water in ariyalur area of Tamil Nadu, India, Materials Today: Proceedings, http://dx.doi.org/10.1016/j.matpr.2020.07.033.
- S.K. Periyasamy, 2020. Cooxidation of Dibenzalacetone with Oxalic Acid by Pyrazinium Chlorochromate, International Letters of Chemistry, Physics and Astronomy, 2020. Vol. 85, pp. 1-14, <u>https://doi.org/10.18052 / www.scipress.com /ILCPA.85.1</u>
- 29. M. Mohamed Sihabudeeen. (2020). Interpretation of groundwater quality using piper diagram in and around ariyalur district Tamilnadu, India . *Journal of Natural Remedies*, 21(8(1),193-198.
- M. Syed Ali Padusha, Fabrication of Sustained Release System of Electrospun Poly(acrylic acid)/Dextran Nanofibers Using Emulsion Electrospinning as Wound Dressing Applications, Journal of Nanoscience and Nanotechnology, 2021. J Nanosci Nanotechnol. 2021 Mar 1;21(3):1613-1622. doi: 10.1166/jnn.2021.18987
- 31. Dr. A. Jafar Ahamed.,2022. Phytochemical synthesis of Nickel Oxide nanoparticle A review. Bull. Env. Pharmacol. & Life Sci., <u>https://bepls.com/special_issue(1)2022/7.pdf</u>
- 32. Dr. A. Jafar Ahamed.,2022. Green Synthesis, Characterization and Photocatalytic Applications of CeO2 Nanoparticles using Leaf Extract of Psidium guajava. Bull. Env. Pharmacol. & Life Sci., Special Issue, https://www.researchgate.net/publication/363573606_Green_Synthesis_Characterization_an_d_Photocatalytic Applications of CeO2 Nanoparticles using Leaf Extract of Psidium guajava
- 33. Dr. A. Jafar Ahamed.,2022. Synthesis and Zn Doping's Impact on CeO2 nanoparticles for Improved Photocatalytic Evaluation, Antibacterial and Anticancer Analyses. Int. J. Zoo. Invest., 8 (Special Issue). <u>https://www.researchgate.net/publication/363586331_Synthesis and Zn_Doping's Impact_oon_CeO2_Nanoparticles for Improved Photocatalytic Evaluation Antibacterial and Anticancer_Analyses</u>
- 34. Dr. A. Jafar Ahamed.,2022. Green facile synthesis of Ag-doped ZnO nanoparticles from Gymnema sylvestre leaf extract and investigation of their Antibacterial activity. J. Adv. Applied Sci. Res. <u>http://www.joaasr.com/index.php/joaasr/article/view/238</u>
- 35. Dr. A. Jafar Ahamed.,2022. Synthesis and Characterization of CuO Nanoparticles and Acute Lethal Studies in Eudrilus eugeniae Earthworm. Asian J. Biol. Life Sci.
- 36. Dr. M. Syed Ali Padusha.,2022. Identification of Medically Important Phytochemicals in Solvent Extracts of Areca catechu L.Nut, International Journal of Zoological Investigations. https://pharmacia.pensoft.net/article/77829/
- 37. Dr. M. Syed Ali Padusha.2022. Molecular structure determination, spectroscopic, quantum computational studies and molecular docking of 4-(E)-[2-(benzylamino) phenylimino)methyl-2]ethoxy phenol. Journal of Bimolecular Structure and Dynamics. https://www.tandfonline.com/doi/abs/10.1080/07391102.2022.2052354?journalCode=tbsd20
- 38. Dr. M. Syed Ali Padusha.2022. Electrospun Nanofibers for Drug Delivery Applications: Methods and Mechanism. Polymers for Advanced Technologies. <u>https://onlinelibrary.wiley.com/doi/abs/10.1002/pat.5884</u>

- 39. Dr. M. Syed Ali Padusha.,2022. Synthesis, Characterization and antimicrobial activities of metal complexes of a new class of polydentate Mannich bases. https://ymerdigital.com/uploads/YMER2112DF.pdf
- 40. Dr. M. Syed Ali Padusha.,2023. Phytochemical and pharmacological potential of the genus plecranthus-A review. South African Journal of Botany. https://ymerdigital.com/uploads/YMER2112DF.pdf
- 41. Dr. J. Sirajudeen.2022. Biodegradation and Bioremediation of Polymer by Microbial Assisted Novel Process. International Journal of Zoological Investigation.
- 42. Dr. R. Abdul Vahith.,2022. Analyzing the Quality and Stability of Ground Water for Irrigation and Human Use in Salem District, Tamil Nadu, India, Using a Hydrological Technique. International Journal of Zoological Investigation
- 43. Dr. M. Anwar Sathiq.2023. Investigation of in vitro generated metabolites of GLPG0492 using equine liver microsomes for doping control. Drug Testing and Analysis. https://pubmed.ncbi.nlm.nih.gov/36762383/
- 44. Dr. R. Abdul Vahith.2022. valuation Of Groundwater Quality In And Around Ramanathapuram District, Tamil Nadu, India By Using Hydrogeochemical Facies Analysis And Wilcox Diagram. European Journal of Molecular & Clinical Medicine. https://ejmcm.com/article_22004_bf8483b3c075e8aa1b359030bfd222ed.pdf
- 45. Dr S S Syed Abuthahir.2022. Phytochemical extraction and comparative analysis of antioxidant activities of Areca catechu L. nut extracts. Pharmacia. https://pharmacia.pensoft.net/article/77829/
- 46. Dr S S Syed Abuthahir.2022. Corrosion resistance, electrochemical studies and surface morphology of mild steel by using dibutyl sulphide inhibitor in sulphuric acid medium. Portugaliae Electrochimica Acta. https://www.researchgate.net/publication/366763434 Corrosion Resistance Electrochemical https://www.researchgate.net/publication/366763434 Corrosion Resistance https://www.researchgate.net/publication/366763434 Corrosion Resistance https://www.researchgate.net/publication/366763434 Corrosion Resistance https://www.researchgate.net/publication/366763434 https://www.researchg
- 47. Dr S S Syed Abuthahir.2022. Electrochemical behaviour of carbon steel in sodium chloride solution by using thiophenol derivative inhibitor. Materials Today: Proceedings. https://www.sciencedirect.com/science/article/abs/pii/S2214785322066858
- 48. Dr S S Syed Abuthahir.,2022. Corrosion Behaviour of Carbon steel in Sea water using Amino Benzoic acid inhibitor. European Journal of Molecular & Clinical Medicine.
- 49. Dr. S. Mohamed Rabeek.2022. Design, Characterization And In-Silico Studies off Novel Heterocyclic Compound. Asian Journal of Organic & Medicinal Chemistry.
- 50. Dr. F. M. Mashood Ahamed.2022. Structural, vibrational spectroscopy, molecular docking, DFT studies and antibacterial activity of (E)-N1-(3 chlorobenzylidene)benzene-1,4-diamine. Journal of Bio molecular Structure and Dynamics. https://pubmed.ncbi.nlm.nih.gov/35916271/
- 51. Dr. F. M. Mashood Ahamed.,2022. Synthesis and characterization of a novel Mannich base benzimidazole derivative to explore interaction with human serum albumin and antimicrobial property: experimental and theoretical approach. Journal of Bio molecular Structure and Dynamics. https://www.tandfonline.com/doi/abs/10.1080/07391102.2022.2136757
- 52. Dr. F. M. Mashood Ahamed.2023. Molecular Dynamics Simulation, QSAR, DFT, Molecular Docking, ADMET, and Synthesis of Ethyl 3-((5-Bromopyridin-2-yl)Imino)Butanoate Analogues as Potential Inhibitors of SARS-CoV-2. Polycyclic Aromatic Compounds. https://www.tandfonline.com/doi/abs/10.1080/10406638.2023.2173618
- 53. Dr. H. Mohamed Kasim Sheit.2022. Anti-Corrosive Efficiency of Mild Steel in Sodium Chloride Solution Using 5-Acetyl-3 Phenyl-2,6-Dipyridin-2-Yltetra-Hydropyrimidin-4(1H)-1 compound as an Inhibitor. Journal of Bio-and Tribo-Corrosion. <u>https://link.springer.com/article/10.1007/s40735-022-00703-</u> <u>#:~:text=The%20outcome%20of%20the%20gravimetric,having%2060%20ppm%20of%20C</u>

hlorine.

- 54. Dr. A. Asrar Ahamed.2022. Chemically synthesized Schiff base Conjugated Piperonal as Novel Antioxidants and Scavengers of Free Radicals. Research Journal of Pharmacy and Technology. <u>https://riptonline.org/AbstractView.aspx?PID=2022-15-11-23</u>
- 55. A. Samsath Begum., Corrosion inhibition performance of carbon steel in 1 N hydrochloric acid by an aqueous extract of Syzygium cumini Linn (SCL) plant leaves. *International Journal of Corrosion and Scale Inhibition*.
- 56. Dr. R. Arulnangai.2022. Aquatic Toxicity Due toHeavy Metal Contamination InRiver Cauvery Tiruchirappalli Surrounding, Tamilnadu, India. International journal of Zoological investigations
- 57. Dr. G. Hema Sindhuja.2023. Effective removal of 2, 4-dichlorophenoxyacetic acid from aqueous solutions using polyaniline recovered from non-recyclable pigment effluent via electro polymerization. Journal of Water Process Engineering. 2214-7144. https://www.sciencedirect.com/science/article/abs/pii/S2214714422008510

(iii) Department of Computer

- Dr. G. Ravi,2021, Performance Analysis of the Normalized Distribution and Ranking with Optimization Based Task Scheduling Techniques, Annals of the Romanian Society for Cell Biology, ISSN: 1583-6258. <u>https://www.annalsofrscb.ro/index.php/journal/article/view/5109</u>.
- 2. Dr. G. Ravi,2021, Enhanced Graph-Based Method in Spectral Partitioning Segmentation Using Homogeneous Optimum Cut Algorithm with Boundary Segmentation, International Conference for Emerging Technology (INCET).<u>https://uwaterloo.ca/vision-image-processing-lab/sites/ca.vision-image-processing-</u>
- 3. Dr. G. Ravi,2021, Content Based Medical Image Retrieval System Based on Multi Model Clustering Segmentation and Multi-Layer Perception Classification Methods Turkish Online Journal of Qualitative Inquiry (TOJQI),ISSN 3041-3052.https://www.tojqi.net/index.php/journal/article/view/4228.
- 4. Dr. D.I George Amalarethinam2021, CHS_QoS: Cluster Head Selection using QoS properties in Heterogenic IoT based WSN,. Malay Journal of Matematik, ISBN 2319-786. https://core.ac.uk/download/pdf/290493309.pdf.
- 5. Dr. D.I George Amalarethinam2021, A Technique to MAGCIPHER for Applying adate Protection Strategy in Hybrid Cloud, Malaya Journal of Matematik, ISSN:2319-786.
- Dr. D.I George Amalarethinam2021, MPCR_QoS: Multi-Path Constraint based Routing for Improving QoS in IoT Network, International Journal of Design Engineering, ISSN:1751-5882<u>https://ijettjournal.org/archive/ijett-v69i3p211</u>.
- 7. Dr. D.I George Amalarethinam2021 Enhanced Quality of Service Strategy for improving network coverage in IOT Applications, Journal of University of Shanghai for Science and Technology, ISSN:1007-6735.<u>https://jusst.org/enhanced-quality-of-service-strategy-forimproving-network-coverage-in-iot-applications/</u>Dr. D.I George Amalarethinam2021, An Enhanced Convergent Key Generation Algorithm for Securing Data in Hybrid Cloud, Vidyabharati International Interdisciplinary Research Journal (Special Issue),ISSN 2319-4979,
- Dr. T. Abdul Razak ,2020, Application of Bayesian Approach To Decision Tree Algorithm For Classification of Soil Types, International Journal of Advanced Research in Engineering and Technology [IJARET], ISSN 0976-6480.
 <u>https://iaeme.com/MasterAdmin/Journal_uploads/IJARET/VOLUME_11_ISSUE_8/IJA RET_11_08_079.pdf</u>
- 9. Dr. T. Abdul Razak ,2020, Application of Ensemble Learning Approach To Decision Tree Algorithm For Classification of Soil Types, Journal of Maharaja Sayajirao University of Baroda,ISSN 0025-

- 10. Dr. T. Abdul Razak,2021, Ensemble Learning Approach To Decision Tree Algorithm for the Classification of Soil Type and Suggesting, Journal of Fundamental & Comparative Research,<u>https://www.researchgate.net/publication/348108977 A novel approach for classification of soils based on laboratory tests using Adaboost Tree and ANN modeling</u>
- 11. Dr. T. Abdul Razak,2022, Suitable Crop Cultivation using Machine Learning Technique, Shodha Prabha,ISSN 0974-8946,<u>file:///C:/Users/staff/Downloads/Algebric5+(1)+(1).pdf</u>
- 12. Dr. T. Abdul Razak,2022, Implementation of Multilayer Neural Network with Decision Tree Model for Classification of Soil Type and suggesting suitable Crop Cultivation using Machine Learning Technique, Journal of Fundamental & Comparative Research,ISSN 2277 – 7067.<u>https://publishoa.com/index.php/journal/article/view/526</u>
- 13. Dr. T. Abdul Razak,2022, Cardiac disease detection from ECG signal using discrete wavelet transform with machine learning method, Diabetes Research and Clinical Practice, Elsevier, 0168 8227.<u>https://www.sciencedirect.com/science/article/abs/pii/S0168822722006647</u>
- 14. Dr. M. Mohamed Surputheen,2021. A MapReduce Cloud Service For Cocurrent VM Configuration In Cloud Environments, Sambodhi Journal,ISSN 2249-661.<u>https://cloud.google.com/compute/docs/instances/create-start-instance</u>
- 15. Dr. M. Mohamed Surputheen,2021. Psychotic Motivation for Improving Student Performance Based On Pattern Learner Features Using Deep Neural Classifier for Bipolar Disorder Students, Journal of Contemporary Issues in Business and Government,ISSN 1667,<u>https://cibgp.com/article_10873_0e2b31a6544dd8d51d017d7756c0f832.pdf</u>
- 16. .Dr. M. Mohamed Surputheen,2021A Predictive Model to identify possible affected Bipolar disorder students using Naïve Baye's, Random Forest and SVM machine learning techniques of data mining and Building a Sequential Deep Learning Model using Keras, International Journal of Computer Science and Network Security, e-ISSN 1309-4653.http://paper.ijcsns.org/07_book/202105/20210536.pdf
- Dr. M. Mohamed Surputheen,2021, Novel Two-Level Randomized Sector-Based Routing To Maintain Source Location Privacy in WSN For IoT, Journal of the Maharaja Sayajirao University of Baroda, ISSN: 0025-0422.
 https://koreascience.kr/article/JAKO202213341692817.pdf.
- Dr. M. Mohamed Surputheen,2022, CADRAM Cooperative Agents Dynamic Resource Allocation and Monitoring in Cloud Computing, IJCSNS International Journal of Computer Science and Network Security,ISSN 24901.http://paper.ijcsns.org/07_book/202203/20220313.pdf.
- 19. .Dr. M. Mohamed Surputheen,2022 Prediction of Academic Performance of College Students with Bipolar Disorder using different Deep learning and Machine learning algorithms, IJCSNS International Journal of Computer Science and Network Security,ISSN 24901.http://ijcsns.org/07_book/html/202107/202107040.html.
- 20. .Dr. M. Mohamed Surputheen,2022, Lung Cancer Image Approaches in Different Stages of Tumor Detection in Segmentation and Classification of Non-Smokers by CNN, International Journal of Innovative Research in Computer andCommunication Engineering. <u>https://www.researchgate.net/publication/343973920_Lung_Cancer_Prediction_and_Detection_Using_Image_Processing_Mechanisms_An_Overview</u>
- 21. .Dr. M. Mohamed Surputheen,2022, Novel Two-Level Randomized Sector-based Routing to Maintain Source Location Privacy in WSN for IOT, IJCSNS International Journal of Computer Science and Network Security, ISSN 24901. http://paper.ijcsns.org/07_book/202203/20220337.pdf.
- 22. Dr. M. Mohamed Surputheen,2022, Non-Smokers' Lung Cancer Bio-Images Detection using Deep Learning Approach, IJCSNS International Journal of Computer Science and Network Security,ISSN 24901.<u>http://paper.ijcsns.org/07_book/202203/20220353.pdf</u>.

- 23. Dr. M. Mohamed Surputheen,2022, Iterative Dichotomiser Maximum Posteriori Active Selection Algorithm for analysis of coma patient's brain waves through WSN, SN Computer Science.<u>https://researchr.org/publication/NazarS22</u>.
- 24. Mr. M. Abdullah,2021, Agent Based Energy Utilization Cognizant Resource Scheduling in Cloud Computing, Science, Technology and Development Journal, ISSN 0950-0707.<u>http://journalstd.com/gallery/15-july2020.pdf</u>.
- 25. Mr. M. Abdullah,2021, A CADRAM Cooperative Agents Dynamic Resource Allocation and Monitoring in Cloud Computing, IJCSNS International Journal of Computer Science and Network Security,ISSN 24901. <u>http://paper.ijcsns.org/07_book/202203/20220313.pdf</u>
- 26. Mr. S. Syed Ibrahim,2021, Enhanced Graph-Based Method in Spectral Partitioning Segmentation Using Homogeneous Optimum Cut Algorithm with Boundary Segmentation, International Conference for Emerging Technology (INCET), <u>https://www.researchgate.net/publication/267987993 A Review on Graph Based Segment</u> <u>ation</u>
- 27. Mr. B. Mohamed Faize Basha,2022, Non Smokers Lung Cancer Bio-Images Detection Using Deep Learning Approach, IJCSNS International Journal of Computer Science and Network Security.<u>http://paper.ijcsns.org/07_book/202203/20220353.pdf</u>
- 28. Mr. S. Peerbasha,2021, Prediction of Academic Performance of College Students with Bipolar Disorder using different Deep learning and Machine learning algorithms, IJCSNS International Journal of Computer Science and Network Security,ISSN. 24901.http://ijcsns.org/07_book/html/202107/202107040.html
- 29. Dr. D.I. George Amalarethinam2023, An Overview of Data Security Algorithms in Cloud Computing, Recent Advancements in Mathematical Methods and Computations, Taylor and Francis Publications, UK
- 30. Dr. D.I. George Amalarethinam2023, Gray Wolf Optimized Context Aware Matrix based Symmetric Algorithm for Public Cloud Data Security, Recent Advancements in Mathematical Methods and Computations, Taylor and Francis Publications, UK.
- 31. Dr. D.I. George Amalarethinam2023, A Survey on Tools and Techniques of Classification in Educational Data Mining, Recent Advancements in Mathematical Methods and Computations, Taylor and Francis Publications, UK.
- 32. Dr. D.I. George Amalarethinam2023, A Survey of Challenges Associated with Cloud Computing Security, Recent Advancements in Mathematical Methods and Computations, Taylor and Francis Publications, UK.
- 33. Dr. D.I. George Amalarethinam2023, A Survey Nature-inspired Optimization Techniques for effective Task Scheduling in Cloud Computing Environment, Recent Advancements in Mathematical Methods and Computations, Taylor and Francis Publications, UK.
- 34. Dr. A.R. Mohamed ShanavaS2022, Information Security issues with E-Governance, International Journal of Next Generation Computing, 2249-4678.
- 35. S. Syed Ibrahim 2023, Absolute Structure Threshold Segmentation Technique Based Brain Tumor Detection Using Deep Belief Convolution Neural Classifier, International Journal of Intelligent Systems and Application in Engineering, 2147-6799. https://ijisae.org/index.php/IJISAE/article/view/2610
- 36. S. Syed Ibrahim 2023, Deep Learning based Brain Tumor Classification based on Recursive Sigmoid Neural Network based on Multi-Scale Neural Segmentation, International Journal on Recent and Innovation Trends in Computing and Communication,2321-8169. https://ijritcc.org/index.php/ijritcc/article/view/6031

(iv) Department of Mathematics

I. Publication:

- 1. A.Nagoor Gani, T.Shiek Pareeth, 2021, Solving Fuzzy Multi-objective Linear Sum Assignment Problem with Modified Partial Primal Solution of □-type-2 Diamond Fuzzy Numbers by Using Linguistic Variables, Advances in Dynamical Systems and Applications, pp: 1499-1514, <u>https://www.ripublication.com/adsa21/v16n2p80.pdf</u>
- N. Mohamed Thoiyab, P.Muruganantham, New Global Asymptotic Robust Stability of Dynamical Delayed Neural Networks via Intervalized Interconnection Matrices, IEEE Transactions on Cybernetics, DOI:10.1109/TCYB.2021.3079423
- N. Mohamed Thoiyab, P.Muruganantham, 2021, Novel results on global stability analysis for multiple time-delayed BAM neural networks under parameter uncertainties, <u>Chaos, Solitons &</u> <u>Fractals, https://doi.org/10.1016/j.chaos.2021.111441</u>
- A. Prasanna, M. Premkumar, P.Sugapriya, M.Kannan and A.Arul Staline, 2021, On κ Q-Anti Fuzzy Normed Rings, Design Engineering, pp: 8513–8519, <u>http://thedesignengineering.com/index.php/DE/article/view/5894</u>
- 5. M. Premkumar, M. Bhuvaneswari, E. Manikandan and Dr. A. Prasanna, 2021, Fundamental Algebraic Properties on □ □ Anti Fuzzy Normed Prime Ideal and □ □ Anti Fuzzy Normed Maximal Ideal, Turkish Online Journal of Qualitative Inquiry, pp: 6895-6900, https://www.tojgi.net/index.php/journal/article/view/7496
- 6. A.Prasanna, M. Premkumar, K. Malathi, P. Sugapriya and A. Arul Staline, 2021, A Study on Complex Anti Fuzzy Subring, Advances in Mechanics, 1043-1050, https://www.advancesinmechanics.com/1043.php
- M. Premkumar, A. Prasanna, Amit Kumar Sharma, M. S. Karuna, Arvind Sharma and Moti Lal Rinawa, 2021, On Fundamental Algebraic Attributes of □ –
 □ -Fuzzy Subring, Normal Subring and Ideal, International Journal of Mechanical Engineering, pp: 2062-2067, https://kalaharijournals.com/resources/DEC_273.pdf
- 8. M. Premkumar, Padmakar Shahare, A. Prasanna, Fithriyah Indah Nur Abida and M. Dhivya, 2022, On Product of Complex Anti Fuzzy Subring, International Journal of Special Education,pp:41984204,<u>https://internationaljournalofspecialeducation.com/submission/index.php/ijse/article/view/636/454</u>
- 9. Jahir hussain,2021, prime edge magic labeling for some graphs, Advances and Applicationsin Mathematical Sciences pp: 1093-1100. <u>http://surl.li/cdhop</u>
- Mohamed Althaf, 2021, Fixed Point Theorems in Orthogonal Fuzzy Metric Spaces Using Altering Distance Function, Advances and Applications in Mathematical Sciences, pp. 1175-1185. <u>http://surl.li/cdhoh</u>
- 11. Jahir hussain,2021, On Fuzzy Dominator Chromatic Number Of Middle, Subdivision And Total Fuzzy Soft Graphs, International Journal of Aquatic Science,pp.104-111 <u>http://surl.li/cdhqq</u>
- 12. R. Jahir Hussain, (2020). Neutrosophic Vague Line Graphs. *Neutrosophic Sets and Systems*, 36,121-130.
- 13. Nagoor Gani, Compactness and Fuzzy Pairwise a, b, g Compactness in Fuzzy Bitopology, Advances in Mathematics: ScientificJournal.https://doi.org/10.37418/amsj.9.12.10
- 14. Mohamed Ismayil, 2020, Complementary Nil G-Eccentric Domination in Fuzzy Graphs, Advances in Mathematics: ScientificJournal.<u>https://doi.org/10.37418/amsj.9.4.28</u>
- Mohamed Ismayil, 2020, Eccentric Domination Polynomial of Graphs, Advances in Mathematics: Scientific Journal. Advances in Mathematics: Scientific Journal 9 (2020), no.4, 1729–1739 ISSN: 1857-8365 (printed); 1857-8438

(electronic)<u>https://doi.org/10.37418/amsj.9.4.29</u>

- 16. N Mohamed Thoiyab, 2020, Global Stability Analysis of Neural Networks with Constant Time Delay via Fresenius Norm, Mathematical Problems in Engineering.<u>https://doi.org/10.1155/2020/4321312.</u>
- N Mohamed Thoiyab, 2020, Novel results on global robust stability analysis for dynamical delayed neural networks under parameter uncertainties, IEEE Access, 8, 178108-178116, (2020). DOI: 10.1109/ACCESS.2020.301743. [JCR Impact Factor: 3.476]. https://ieeexplore.ieee.org/abstract/document/9167210/
- 18. A. Prasanna, 2020, Algebraic Structures on Product of $\psi \overline{Q}$ –Fuzzy Subgroup and Normal Subgroup, Materials Today: Proceedings. https://doi.org/10.1155/2016/4918948
- 19. A. Prasanna,2020, Algebraic Properties on ω–Fuzzy Translation and Multiplication in BH– Algebras, AIP Conference Proceedings. <u>https://doi.org/10.1063/5.0017626.</u>
- 20. A. Prasanna, 2020, κQ –Fuzzy Orders Relative to κQ –Fuzzy Subgroups and Cyclic group Fundamental Various Aspect, Materials Today: Proceedings.

(v) Department of Physics

I. Publications:

- Dr. R. Raj Muhamed, 2021, Quantum chemical designing of 2-(3,4-dihydroxyphenyl)-3,5,7trihydroxychromenium as an efficient sensitizer for dye sensitized solar cell, Journal of Optoelectronic and Biomedical Materials, 13 (3): 107 – 117. <u>https://chalcogen.ro/index.php/journals/journal-of-optoelectronic-and-biomedicalmaterials/13- jobm/548-volume-13-number-3-july-september-2021</u>
- 2. Dr. A. S. Haja Hameed, 2021, Biocidal activity of Ba²⁺- doped CeO₂ NPs against Streptococcus mutans and Staphylococcus aureus bacterial strains, Royal Society of Chemistry, **RSC Adv.;1:** 30623-30634 <u>https://pubs.rsc.org/en/content/articlelanding/2021/ra/d1ra05948c</u>
- 3. Dr. S. Shek Dhavud, 2021, Effect of F doping on the properties of zinc tin oxide thin films for UV photodetector applications prepared by low-cost nebulizer spray pyrolysis method, Optical Materials, j.optmat.; 123:111862, optmat.2021.111862. https://www.sciencedirect.com/science/article/abs/pii/S0925346721010624
- Dr. C. Hariharan, 2021, Performance of Single Slope Solar Still for Socio-Economic Development in Coast locations in India, International Journal of Ambient energy, Int. J. Ambient.
 <u>Energy.;</u>
 <u>https://www.tandfonline.com/doi/abs/10.1080/01430750.2021.1927838</u>
- 5. Dr. S. Shek Dhavud, 2022, High responsivity n-ZnO/p-CuO heterojunction thinfilm synthesised by low-cost SILAR method for photodiode applications, Optical Materials, j.optmat.; 128:112410, https://doi.org/10.1016/j.optmat.2022.112410. https://www.sciencedirect.com/science/article/abs/pii/S092534672200444X
- Dr. S. Shek Dhavud, 2022, Corrosion resistance effect of Dinonyl Sulphide (DNS) on Zinc Metal immersed in 0.5N Hydrochloric Acid, Bulletin of Environment, Pharmacology and Life Sciences, Bull. Env. Pharmacol. Life Sci.;1:403-414. <u>https://bepls.com/spl(1)2022.html</u>
- 7. Dr. J. Ebenezar, 2022, Effect of Mn doping on the structural, optical, magnetic properties, and antibacterial activity of ZnO nanospheres, Journal of Sol-Gel Science and Technology, J Solgel Sci Technol.; 2: 0928-0707, <u>https://www.springerprofessional.de/en/effect-of-mn-doping-on-the-structural-optical-magnetic-propertie/20291740</u>
- 8. A. Mohamed Saleem, 2020, Preparation and characterization studies of TiO₂ doped ZrO₂ onITO nanocomposites for optoelectronic applications, Materials Today: Proceedings.<u>https://doi.org/10.1016/j.matpr.2020.04.748</u>

- 9. A. Ishaq Ahamed, 2020, State feedback control and observer-based adaptive synchronisation of chaos in a memristive Murali–Lakshmanan–Chua circuit, A Springer Link Journal published by the Indian Academy of Sciences in association with the Indian National Science Academy and Indian Physics Association. Pramana J. Phys. (2020) 94:152 © Indian Academy of Sciences<u>https://doi.org/10.1007/s12043-020-02017-5.</u>
- 10. A. Ishaq Ahamed, 2020, Sliding Bifurcations in the Memristive Murali–Lakshmanan– Chua Circuit and the Memristive Driven Chua Oscillator, International Journal of Bifurcation and Chaos.<u>https://doi.org/10.1142/S0218127420502144.</u>
- 11. R. Raj Muhamed, 2020, Synthesis, Spectroscopic elucidation (FT-IR, FT-Raman, UV- Vis), electronic properties and biological activities (antimicrobial, docking) of semicarbazide derivative, Synthesis, Spectroscopic elucidation (FT-IR, FT-Raman, UV- Vis), electronic properties and biological activities (antimicrobial, docking) of semicarbazidederivative.<u>https://doi.org/10.1016/j.matpr.2020.09.569.</u>
- 12. A. S. Haja Hameed, 2020, Biomolecule chitosan, curcumin and ZnO-based antibacterial nanomaterial, via a one-pot process, Carbohydrate Polymers. https://doi.org/10.1016/j.carbpol.2020.116825.
- C. Hariharan, 2020, Influence of Nickel oxide nanoparticles on the absorption enhancement of solar radiation for effective distillation by single slope wick-type solar still, Materials Today: Proceedings. December 2020 Materials Today: Proceedings
 <u>DOI:10.1016/j.matpr.2020.10.704</u>
- 14. A. Ishaq Ahamed2022, Distinct bursting oscillations in parametrically excited Liénard system, Int. J. Electron. Commun. (AEU) 156 (2022) 154397, Elseivier.
- 15. A. Ishaq Ahamed2022, Superextreme spiking oscillations and multistability in a memristorbased Hindmarsh–Rose neuron model, 111, pages789–799 (2023) Springer.
- 16. Dr. A. Mohamed Saleem 2023, Electronic properties of surface modified LiO thinfilms with H+ implantation, Materials Today: Proceedings, 2214-7853.
- 17. Dr. N. Peer Mohamed Sathik.2022. Effects of entrance channels on breakup fusion induced by 19F projectiles. PHYSICAL REVIEW C, 2469-9985/2022/106(1)/014613(10). https://journals.aps.org/prc/abstract/10.1103/PhysRevC.106.014613
- 18. Dr. N. Peer Mohamed Sathik.2022. Effects of entrance channels on breakup fusion induced by 19F projectiles, Proceedings of the DAE Symp. on Nucl. Phys. https://journals.aps.org/prc/abstract/10.1103/PhysRevC.106.014613
- 19. Dr. N. Peer Mohamed Sathik.2022. Complete and incomplete fusion studies of evaporation residues populated in 12C+154Sm system Proceedings of the DAE Symp. on Nucl. Phys. http://www.sympnp.org/proceedings/66/B94.pdf
- 20. Dr. N. Peer Mohamed Sathik.2022. Disentangling fractional momentum transfer in the 19F+154Sm system. PHYSICAL REVIEW C. https://journals.aps.org/prc/abstract/10.1103/PhysRevC.107.014601
- 21. Dr. R. Raj Muhamed.2023. Theoretical Study of D-π-A Structured Malvidin for DSSC Application. Asian journal of chemistry, 522-528
- 22. Dr. A. Abbas Manthiri.2023. Computational investigation and assessment on photo-electron diffraction and Production of inter-molecular charge transfer complex (ICT complex) in organic heterocyclic system by the influence of electronegative species substitution. European Journal of Molecular & Clinical Medicine. 2515
- 23. Dr. A. Abbas Manthiri.2023. Systematic Computational investigation on change of Mulliken charge assignment, HOMO-LUMO interaction, 13C NMR chemical environment by sequential substitution of amino group on naphthalene ring. European Journal of Molecular & Clinical Medicine. <u>https://ejmcm.com/article_22006.html</u>
- 24. Dr. A. S. Haja Hameed.,2022. Nanorod-like Structure of ZnO Nanoparticles and Zn8O8 Clusters Using 4-Dimethylamino Benzaldehyde Liquid to Study the Physicochemical and

Antimicrobial Properties of Pathogenic Bacteria. Nanomaterials, ISSN: 2079-4991. https://www.mdpi.com/2079-4991/13/1/166

25. Dr. S. Shek Dhavud.,2022. High responsivity n-ZnO/p-CuO heterojunction thin film synthesised by low-cost SILAR method for photodiode applications. Optical Materials. 0925-3467. <u>https://www.sciencedirect.com/science/article/abs/pii/S092534672200444X</u>

(vi) Department of Zoology

I. Publications:

- 1. Rajasekar. P Meeramaideen. M Salahudeen. M, 2021, Effect of Insect Growth Regulating Compounds 'Methoprene' On Oviposited And Short Time Exposure Against A Selected Three Vector Mosquitoes, Annals of the Romanian Society for Cell Biolog y, vol: 42; pp: 126-136. https://www.mbimph.com/index.php/UPJOZ/article/view/2479
- 2. Rajasekar. P Meeramaideen. M Salahudeen. M, 2021, Efficacy of Igrs Compound Triflumuron and Methoprene Against Culex Quinquefasciatus Mosquito Larvae and Pupal Control In Pools, Drains And Tanks, Uttar Pradesh Journal of Zoology, Vol:42, PP: 8-14. https://mbimph.com/index.php/UPJOZ/article/view/2171
- 3. R. Krishnamoorth, 2021, Assessment of ambient gamma dose rate in different locations of calicut district, kerala, Uttar Pradesh Journal of Zoology, Vol:42, PP:49-53. https://mbimph.com/index.php/UPJOZ/article/view/2223
- Rajasekar. P Meeramaideen. M Salahudeen. M, 202, Effect of Insect Growth Regulating Compounds 'Methoprene' On Oviposited and Short Time Exposure Against A Selected Three Vector Mosquitoes, Uttar Pradesh Journal of Zoology, vol: 42; pp: 126-136. <u>https://www.mbimph.com/index.php/UPJOZ/article/view/2479</u>
- 5. H.E. Syed Mohamed,2021, Macrohymenopteran diversity in Thommana Kole weland, Thrissur, India, vol: 46 doi: <u>https://doi.org/10.33307/entomon.v46i3.616</u>
- 6. Sadiq Bukhari, 202, The diversity of butterflies in southern part of the western ghats (Palani Hills), Uttar Pradesh Journal of Zoology, Vol: 42(issue-22); pp: 37-46. https://www.mbimph.com/index.php/UPJOZ/article/view/2555
- R. Krishnamoorthy I. Joseph Antony Jerald, 2021, Evaluation of hydrobiological properties of temple ponds in Tiruchirappalli, Tamilnadu, India, International Journal of Natural Sciences (2021), 11(2): 11-19 <u>http://www.ijns.net/article/view/IJNS202202132010663374445147</u>
- 8. A.Sadiq Bukhari, 2022, Evennessdominance and diversity of butterflies in Palani hills of western Ghats, International Journal of Entomology Research,
- S. Mohamed Hussain, 2021, Exploration of acute toxicity, analgesic, anti-inflammatory, and anti-pyretic activities of the black tunicate, Phallusianigra (Savigny, 1816) using mice model, Environmental Science and Pollution Research.<u>https://doi.org/10.1007/s11356-020-10938-2</u>
- 10. S. Mohamed Hussain, 2021, Assessment of Potential human health risk due to heavy metal contamination in edible finfish and shellfish collected around Ennore coast, India, Environmental Science and Pollution Research.<u>https://doi.org/10.1007/s11356-020-10764-6</u>.
- 11. Sadiq Bukhari, 2020, Hepatic toxicological responses of SiO2 nano particle on Oreo chromismoss ambicus, Environmental Toxicology and Pharmacology . http://dx.doi.org/10.1016/j.etap.2020.103398.
- 12. A. Sadiq Bukhari, 2020, Activity concentration of polonium-210 and lead-210 in tobacco products and annual committed effective dose to tobacco users in Tiruchirappalli District (Tamil Nadu, India), Journal of Radio analytical and Nuclear Chemistry. http://dx.doi.org/10.1007/s10967-019-06879-x.
- 13. R. Krishnamoorthy, 2021, A Study On The Naturally Occurring Radionuclides In The Soil

Samples Of Kozhikode District, Kerala, Journal of Natural Remedies Vol. 21, No. 9(2):6-10.

- 14. R. Krishnamoorthy 2021, Analysis of gross alpha radioactivity in sediment of Pulicat lagoon, south East coast of India, Uttar Pradesh Journal of Zoology 42(6): 90-97 . https://mbimph.com/index.php/UPJOZ/article/view/2025
- 15. R. Krishnamoorthy, 2021, Environmental radio activity in the Malappuram district, Kerala, india using bio indicator species, Uttar Pradesh Journal of Zoology 42(4): 1-5. https://mbimph.com/index.php/UPJOZ/article/view/1956
- 16. R. Krishnamoorthy 2021, Primordial Radionuclides Activity and External Radiation Hazard Index Evaluation in Pulicat Lake Sediments, South East Coast of India, Uttar Pradesh Journal of Zoology, 42(4): 37-43. <u>https://mbimph.com/index.php/UPJOZ/article/view/1967</u>
- A. Sadiq Bukhari., Diversity, Dominance and Evenness of Butterflies in Southern Part of Western Ghats (Palani Hills) Indian Journal of Natural Sciences, IJONS - ISSUE 65 APRIL 2021/ISSN-0976-0997.Page-29589-29597(2021). <u>http://s-o-i.org/1.15/ijarbs-2016-3-5-23</u>
- A. Sadiq Bukhari., The Role Of Butterflies Towards Creating Ecological Balance And Biodiversity Conservation In Southern Part Of Western Ghats (Palani Hills), Uttar Pradesh Journal Of Zoology, 41(23): 95-112, 2020 ISSN: 0256-971X (P), 2020. https://mbimph.com/index.php/UPJOZ/article/view/1796
- 19. Meeramaideen M.2022. The Anticancer Effects of the Pro-Apoptotic Benzofuran-Isatin Conjugate (5a) Are Associated With p53 Upregulation and Enhancement of Conventional Chemotherapeutic Drug Efficiency in Colorectal Cancer Cell Lines. Frontiers in Pharmacology. <u>https://pubmed.ncbi.nlm.nih.gov/36046830/</u>
- 20. Meeramaideen M.2023. Synthesis and Characterization of CuO Nanoparticles and Acute Lethal Studies in Eudrilus eugeniae Earthworm. Asian Journal of Biological and Life sciences.
- 21. Prabakar K.2022. Occurrence, Spatial Distribution and Ecological Impact of Heavy Metals in Rivers, Lakes and Marine Environments of Tamil Nadu, India. Asian Journal of Chemistry. https://www.researchgate.net/publication/365752061_Occurrence_Spatial_Distribution_and_Ecological_Impact_of_Heavy_Metals_in_Rivers_Lakes_and_Marine_Environments_of_Ta_mil_Nadu_India
- 22. R.Krishnamoorthy.2022. A Study on the Level of Terrestrial Gamma and Gross Alpha Activity in Sirumalai, Dindigul District, Tamil Nadu. Biological Forum – An International Journal. 0975-1130. <u>https://www.researchtrend.net/bfij/pdf/A-Study-on-the-Level-of-Terrestrial-Gamma-and-Gross-Alpha-Activity-in-Sirumalai,-Dindigul-District,Tamil-Nadu-R.-Krishnamoorthy-32.pdf</u>
- 23. R.Krishnamoorthy.2022. Limnological Studies of Tiruvanaikaval and Ucchipilaiyar Kovil Temple Ponds in Tiruhirappalli, International Journal of Entomology Research. <u>https://www.researchgate.net/publication/364786578 Limnological Studies of Tiruvanaika</u> <u>val and Ucchipilaiyar Kovil Temple_Ponds in Tiruchirappalli</u>
- 24. M. Salahudeen.2022. Distribution patterns of soil mite (Acari: Oribatida) communities in Mukurthi National Park, Tamil Nadu, India. International Journal of Entomology Research. https://www.entomologyjournals.com/archives/2022/vol7/issue6
- 25. M. Salahudeen. 2022. Annotations and suggestions on Elephant Proof Trenches to reduce Human Elephant Conflicts in Coimbatore Forest Division South India, Journal of Advanced Applied Scientific research. <u>http://www.joaasr.com/index.php/joaasr/article/view/268</u>

Annexure - III

Patents granted and filed

Name of the Professor	Title of the Patent	Date
	Granted	
Dr. A. Shajahan, Associate Prof. of Botany.	An Efficient Regeneration System Via Direct Somatic Embryogenesis In Turmeric(<i>Curcuma</i> <i>longa L.</i>) using leaf sheath Explants.	02-05-2020
Dr. A. Jafar Ahamed, Associate Prof. of Chemistry.	Facile synthesis of NiSe:zn nanoparticles by method variation and their morphological studi	30-05-2021
Dr. F.M. Mashood Ahamed, Assistant Prof. of Chemistry. Dr. N. Mujafarkani,Assistant Prof. of Chemistry	System for performing molecular modeling studies and density function theory calculations of new α -aminophosphonates with amlodipine as a potential inhibitor of the SARS-CoV-2 main protease	25-08-2022
Dr. B. Arifa Farjana, Assistant Prof. of Chemistry	A System for synthesis and Biological activity of sulfonamide analogues	21-11-2022
	Patents filed	
S.N. Sheik Umar Sahith, Associate Prof. of Zoology	Functional modification in pallet jewels of mechanical watch escapement work.	22-06-2020
S.N. Sheik Umar Sahith, Associate Prof. of Zoology	Functional modification of gear teeth for better work	24-06-2020
S.N. Sheik Umar Sahith, Associate Prof. of Zoology	Gear driven double balance wheel system an alternative to the hairspring based technology in watches.	27-06-2020
S.N. Sheik Umar Sahith, Associate Prof. of Zoology	Functional modification of gear teeth for high performance.	09-07-2020
S.N. Sheik Umar Sahith, Associate Prof. of Zoology	Circle escapement Mechanism a replacement for Swiss lever escapement in mechanical watches.	27-07-2020
S.N. Sheik Umar Sahith, Associate Prof. of Zoology	Adapter screw driver	28-07-2020
S.N. Sheik Umar Sahith, Associate Prof. of Zoology	Optimization of swiss escapement mechanism in watches by the modification of club teeth escape wheel, pallet jewels, and swiss lever.	02-08-2020
S.N. Sheik Umar Sahith, Associate Prof. of Zoology	Making bilateral symmetry with multiple pallet stones in swiss lever of mechanical watches.	25-08-2020
S.N. Sheik Umar Sahith, Associate Prof. of Zoology	Modification of pallet stones of mechanical watches by graham's escapement method.	01-09-2020
S.N. Sheik Umar Sahith, Associate Prof. of Zoology	Modified swiss lever escapement mechanism for better displacement of pallet lever in mechanical watches.	25-12-2020
S.N. Sheik Umar Sahith, Associate Prof. of Zoology	Square scale rectangle scale and straight rulers.	10-01-2022
Dr. S. Mohamed Rabeek, Asst. Prof. of Chemistry Dr. A. Samsath Begum, Asst. Prof. of Chemistry.	Design and Biological study on new Anti- inflammatory hybrid derivatives.	06-02-2022
Dr. S. Farook Basha, Asst. Prof. of Chemistry Dr. R. Arulnangai, Asst. Prof. of Chemistry.	Nanomaterial Based Thermal Indicator	01-03-2021

Dr. P. Revathi, Asst. Prof. of Chemistry	Apparatus For Crystal Growth In Vacuum And A Method Thereof	10-12-2021
Dr. A. Mohamed Saleem, Asst. Prof. of Physics	An efficient method for synthesis of Nanospheric ZnGa2O4 crystallites and developing its assembled three-dimensional structure.	03-09-2020
Dr. M. Meeramaideen, Asst. Prof. of Zoology	Production of Bio-compound from Fowl egg shell	04-04-2022
Dr. F.M. Mashood Ahamed, Asst. Prof. of Chemistry	Novel methyl α -D-Rhamnopyranoside analogues against Anthrax: Molecular dynamics dimulations, molecular docking, density functional theory, and admet studies.	06-05-2022
Dr. A. Mushira Banu, Asst. Prof. of Chemistry	Novel carbon dots derived beta vulgaris as potential anti-cancer and antioxidant agents.	03-06-2022
Dr. B. Arifa Farzana, Asst. Prof. of Chemistry	Novel herbal tea blend as immune booster and its antioxidant activity.	29-07-2022
Dr. J. Sebastin Raj, Asst. Prof. of Biotechnology	Deep learning based approach to study the characteristics of various microplastic degrading enzymes that are released from microorganisms.	22-07-2022
Dr. N. Mujafarkani, Asst. Prof. of Chemistry Dr. F.M. Mashood Ahamed, Asst. Prof. of Chemistry	Nano material composites for electrochemical detection of phenol.	05-08-2022
Dr. R. Arulnangai, Asst. Prof. of Chemistry	Novel nano formulations for water purification technology.	16-09-2022
Dr. S. Mohamed Rabeek, Asst. Prof. of Chemistry	Chemical composition and biological activity of Vanilla palmarum and Lippia alba.	14-10-2022
S.N. Sheik Umar Sahith, Associate Prof. of Zoology	A wrench for adjusting suspension spring of vehicles.	06-12-2022
Dr. N. Mujafarkani, Asst. Prof. of Chemistry	Method for manufacturing biodegradable polymeric nanoparticle drug.	03-08-2022
Dr. S. Mohamed Rabeek & Dr. A. Samsath Begum	Design and Biological study on new Anti- inflammatory hybrid derivatives	
Dr. B. Arifa Farzana, Asst.Prof. of Chemistry Dr. A. Mushira Banu, Asst. Prof. of Chemistry	Synthesis of super hydrophobic silica nanoparticles and method for preparing non-stick paint using same.	22-08-2022
Dr. M. Sirajudeen, Asst. Prof. of Commerce	Foot Wear	01-01-2023
Dr. R. Inbaraj, Asst. Prof. of Computer Application	Wireless optical pen mouse user input device	03-02-2023
Dr. A. Asrar Ahamed, Asst. Prof. of Chemistry	Identification of anticancer potential compound from polyherbal formulation and their molecular docking analysis	10-02-2022
Dr. G. Hema Sindhuja, Asst. Prof. of Chemistry	A Process for recovery of Sulphate and Caustic from Electrostatic Precipitator Ash	24-02-2023
Dr. R. Nijanthan,Asst. Prof. of Commerce	Impact of insurance company's contribution towards the growth of sme's	17-03-2023
Dr. E. Mubarak Ali, Associate Prof. of Commerce	Impact of 'make in india' international marketing campaign towards indian economy	24-03-2023
Dr. G. Hema Sindhuja, Asst. Professors of Chemistry	Microwave assisted one pot method for synthesizing Fluorescent Carbon dots from Chayote seeds	24-03-2023

27 No.SR/FST/College-2018-315(C) GOVERNMENT OF INDIA MINISTRY OF SCIENCE & TECHNOLOGY DEPARTMENT OF SCIENCE & TECHNOLOGY Manager R & D (Infrastructure) DIVISION Technology Bhawan, Copy to : New Mehrauli Road, Principal File Section 19 New Delhi -110016. Manager (SF) All Depts. 1) Director (SF) 22nd July, 2019 ORDER 2) Dr. Razakyes 3) 3 * - Shan , Bot Subject: Financial assistance (1st installment) to the Jamal Mohamed College, Tiruchirppalli-620020, Tamil Nadu under . FIST Program. Sanction of the President is hereby accorded to the approval of the aforesaid project at a total cost of Rs.1.10,00,000/-(Rupees One crore and ten lakh only) for 5 years The detailed breakup of the grant for General as well as Capital Components are given below: To strengthen teaching and research facilities in the College. Capital Assets:Rs.107.0 L E-Rs. 92.0 L [These are : 02 items (Atomic Absorption Spectrophotometer, Analytical cum Semi preparative Binary Gradient HPLC system)- Rs32.0L and Research Facilities: 01 items (FTIR advanced Spectrometer with raman module)- 60.0L] NW-Rs. 7.0 L [for setting up computer lab) IF-Rs. 8.0 L [for making e-learning room- Rs 5.0L and Books- Rs 3.0L] General Components: Rs. 3.0 L M-Rs. 3.0 L Total : Rs. 110.0 Lakh The total budget recommended for 5 years has been phased as below: (Rs. In lakh) Total 1st year 4th year 5th year 3rd year 2nd year **Budget Heads** 92.0 32.0 60.0 Equipment 7.0 70 Networking 3.0+5.0 0.75 (B) 0.50 (B)+ 5.0 (E-0.50 (B) 0.75 (B) 0.50 (B) IF(Books & Learning class renovation of room) labs) 0.75 3.0 0.75 0.75 0.75 Maintenance 110.0 1.50 1.50 1.25 45.25 60.5 Total The sanction of the President is also accorded to the release of Rs.60,50,000/- (Rupees Sixty lakh and fifty thousand only) to the Principal, Jamal Mohamed College, Tiruchirppalli-620020, Tamil Nadu under FIST Program as a 1st installment of the grant in 2019–2020 under 'creation of capital assets' head for the maximum cost of the aforesaid Equipment including (9.4%) Custom Duty & other duties under the 'Equipment'. The break-up of the 1st 3 installment grant released now would be Equipment': Rs. 60.5 lakh for procurement of the equipments mentioned above [Equipments of Foreign Origin to be acquired on FE Terms only and should not include charges for any comprehensive Maintenance and training personnel from the vendors during procurement process] and for IF-Rs 0.50 (for Books). The Department/Institute will appropriately limit the expenditure within the sanctioned amount in case of any expected excess expenditure. The Department is requested to utilize the released funds in first one year from the date of sanction order. This sanction is subject to the condition that the grantee organisation will furnish to the Department of 5

5. This sanction is subject to the condition that the grantee organisation will denot to the organisation of the grant of each grant and audited statement of expenditure (SE) along with up to date progress report at the end of each financial year duly reflecting the interest earned / accrued on the grants received under the project. This is also subject to the condition of submission of the final statement of expenditure, utilization certificate and project completion report within one year from the scheduled date of completion of the project.

6. The grantee organisation will have to enter & upload the Utilization Certificate in the PFMS portal besides sending it in physical form to this Division with UC id genrated in PFMS Portal. The subsequent/final instalment will be released only after confirmation of the acceptance of the UC by the Division and entry of opprevious Utilization Certificate in the PFMS.

Contd..2/..

3	
	No.SR/FST/College-2018/315 (G)
	GOVERNMENT OF INDIA
/	MINISTRY OF SCIENCE & TECHNOLOGY
1	CTT) · DEPARTMENT OF SCIENCE & TECHNOLOGY R & D (Infrastructure) DIVISION)
	A HUA
L	Manager Copy to:
	New Delhi -110016
	Principal File Section 28 th June, 202 th
	ONDER .
Subject: Financial as FIST Program for Gra	sistance (1 st installment) to the Jamal Mohamed College, Tiruchirppalli-620020, Tamil Nadu under ants-in-aid General.
Mohamed Colleg	n of this Department's sanction order of even number dated 22.07.2019 sanction of the President is the payment of <u>Rs. 75,000/- (Rupees Seventy five thousand only)</u> to the <u>Principal, Jamal</u> <u>e, Tiruchirppalli-620020, Tamil Nadu.</u> Under FIST Program as 1 st release of the grant for al in 2021–2022 for maintenance of equipments
any expected excess	ent/Institute will appropriately limit the expenditure within the sanctioned amount in case of s expenditure. The Department is requested to utilize the released funds in first one year from the
Cate of sanction order.	the released funds in first one year from the
3. This sanction	is subject to the condition that the grantee organisation will furnish to the Department of Science & year wise Utilization Certificate (IIC) in the performance
Technology, financial	year wise Utilization Certificate (UC) in the proforma prescribed as per GFR 2017 and audited ire (SE) along with up to date progress report at the audited
statement of expenditu	ire (SE) along with up to date progress report at the end of each financial year duly reflecting the
final statement of expo	ed on the grants received under the project. This is also subject to the condition of submission of the inditure, utilization certificate and project completing
of completion of the pro	
4. The grantee or	
it in physical form to this after confirmation of the	ganisation will have to enter & upload the Utilization Certificate in the PFMS portal besides sending s Division with UC id genrated in PFMS Portal. The subsequent/final instalment will be released only acceptance of the UC by the Division and entry of previous Utilization Certificate in the PFMS.
5. If the grant has	been released under Capital has done have
project for purchase of e	been released under Capital head/General through separate sanction order(s) under the same equipment, separate SE/UC has to be furnished for the released Capital head/General grant.
6. The aforesaid concur	rence is subject to the stigulation that continue to the state of the
and approval of the cont	tinuation of the Schemes(FIST) under which this project is funded, as approved by DoE's vide their 4, dated 06.08.2020.
7. The grant-in-aid	being released is subject to the condition that:
	ocurement procedure in line with the provisions of General Financial Rules 2017 will be followed by oder the appropriate rules of the grantee organisation while procuring capital assets sanctioned for oject and a certificate to this effect will be submitted by the University/Institute immediately on
(b). while submitting	Utilization Certificate/Statement of Evene 4
	Utilization Certificate/Statement of Expenditure, the University/Institute has to ensure submission y evidences with regard to the purchase of equipment/capital assets as per the provisions of GFR e of grants under the project shall be considered only on receipt of the said documents.
c) Grantee Institute	may furnish copy of invoice in respect of equipments worth Rs. 5.0 L and above along with ication (in case of imported equipments) after procurement of the equipments.
As per rule 149 of e procured mandatorily	GFR 2017, the goods (consumables/equipment/Networking items) available in GeM portal are to online_through_GeM-(Government-E-Market) platform only and the University/ Institute will also ines for incurring expenditure under the different sub-head.
) The Grantee Ins	titution is advised to start using EAT module and and and and
	AT modules by the grantee institutions.
	IN HOVEN NL
Total Andrews	Contd 2/-

PART – C

Audited Documents and Receipts Enclosure 1

1 Sanc	tion Order	No. & Date		: SF	R/FST/C	Colle	ge-2018	-315(C)	, Dt.22 J	uly	2019 &	
				28	June 20	021	8				U		
3. Date	of Comme	ed Project Co encement of I in each yea	the Proje	ect : 31	10,00,00 -07-201								
He	ead	1 st Year (31 st July 2019 to 31 st March 2020)	2 nd Yes (01 st April 2 to 31 st Man 2021)	2020 (01st Ap	Year oril 2021 to arch 2022)	(01 st to 3	^h Year April 2022 ^{11st March 2023)}	5 th Year		Interes	t, If	any	Total
Sanction	ed	60,50,000.00	-	45,2	5,000.00					2019-20 to 2021-22	24	9994.00	1,08,54,528.0
							-	1		2022-23	* 2	9534.00	
Total		60,50,000.00		45,2	5,000.00						27	9528.00	1,08,54,528.0
5. Stat	ement of F	xpenditure			E	spendi	ture						
Sanctioned Budget Heads	Allocation		1 st Year (31 st July	2 nd Year	3rd		4 th Year (0)	st			2	Balance as on	1.1
	of Funds (in Rs)	Total Grant Received	2019 to 31 st March 2020)	(01 st April 2020 to 31 st March 2021)	Year (0 April 202 31 st Mar 2022)	to to ch	April 20: to 31 st March 2023)	22 5 ⁴ Ye		Total		March 2023 (in Rs)	Remark if any
Equipment (E)		Fin Ycar 2019-20) 60,00,000.00	46,099.60	70,50,547.26		-				70,96,646	5.86		Rs.10,96,646.86 contributed by the managemen for purchase of Equipment
	92,00,000.00	Fin Ycar 2021-22) 32,00,000.00	-		12,07,22	20.08	19,92,838	.00		32,00,058	3.08	-	Rs.58.08 Contributed by the Managemen for purchase of Equipment
Net Working & Computational Facilities (NW)	7,00,000.00	Fin Year 2021-22) 7,00,000.00	4		7,13,95	50.00				7,13,95(0.00	Excess spent 13,950.00	Adjusted with Books & E-Learning room
Books 3L + E learning Class Room	8,00,000.00	Fin Year 2019-20) 17,793.00 32,401.00 50,000.00			-		-		50,	194	-	Rs.194.00 Contributed by the Managemen for purchase of Books	
5L= 8L		Fin Year 2021-22) 5,50,000.00	-		5,36,12	23.00				5,36,123	3.00	13,877	Adjusted with Networking
Maintenance (M)	3,00,000.00	Fin Year 2021-22) 75,000.00	-	-	74,50	00.00			-	74,500	0.00	500.00	
Total	1,10,00,000.00	1,05,75,000.00	63,892.60	70,82,948.26	25,31,79	93.08	19,92,838	.00		1,16,71,47	1.94	** 427.00	

Ride (Dr. R. Jahir Hussain) Name & Signature of Project Coordinator Date: 8-5.2023

R.a.

(Dr. R. Jahir Hussain) Name & Signature of Competent Financial Authority Date: 8.5. 2023 BURSAR JAMAL MOHAMED COLLEGE

Dr. R. JAHIR HUSSAIN

Dr. R. JAHIR HUSSAIT Notessociate Professor & Head I. Expenditive multi-integrated Heads, at any point of the should be exceed funds unceated under that yead without prior approximate by the professor of the should be exceed funds Utilization curring and the same of the should be enclosed along with request for carry forward permission to next year.

UDIN : 23201447 BGVTAY4660

(CA A. Abdul Salam) Name & Sign

Accounta

Date

nure of Charte

PLOT No: 11.

SETHUPATHI NAGAR

LAI - 600 0 M.No: 201447 PTERED ACCON

MADIPAKKAM,

Enclosure 2

FORM G	FR 12A							
	The second			GENE	RAL FINA	ANCIAL R	ULES 2017	
					De		ry of Finance f Expenditure	
			GFR 1	2 – A				
			[(See Rule	238 (1)]				
	FOR AUTO		F UTILIZAT				ATION	
UTILI	ZATION CERTI	(THE YEAR 2023 of recurring/no /SALARIES/CR	n-recurrin	ig		3) in respect	
1. Name of the S	cheme		;	DST – FI	ST Program			
2. Whether recu				Recurring	g & Non-rec	urring		
1. Grants positio		ning of the Fi		10.02.2	06.00			
(i) Cash in	Hand/Bank sted advances			19,93,2	06.92			
(ii) Unaujus (iii) Total	acted advances			19,93,20	06.92			
2. Details of grai	nts received, e>	penditure inc				s)		
Unspent Balances of Grants received years [figure as at SI. No. 3 (iii)]	Interest Earned thereon	Interest deposited back to the Govern ment	Grant received during the year		Total Available funds (1+2- 3+4)	Expenditure incurred	E	
1	2	3	4			5	6	

Unspent Balances of Grants received years [figure as at SI. No. 3 (iii)]	Interest Earned thereon	Interest deposited back to the Govern ment	Grant received during the year		Total Available funds (1+2- 3+4)	Expenditure incurred	Closing Balances (5-6)	
1	2	3	4		-	5	6	7
			Sanction No. (i)	Date (ii)	Amount (iii)			
19,93,206.92	29,534.00	*29,534.00	_		-	19,93,206.92	19,92,838.00	**427.00

Component wise utilization of grants:

Grant-in-aid– General Grant-in-aid– Salary		Grant-in-aid-creation of capital assets	Total	
		19,92,838.00	19,92,838.00	

*Interest Amount of Rs.29,534.00 deposited back to the Government through Bhartkosh on 08-05-2023.

**Available Fund Rs.19,93,206.92 + Management Contribution Rs.58.08 (for Purchase of Equipment) – Expenditure Incurred Rs.19,92,838 = Rs.427.00

Details of grants position at the end of the year

(i) Cash in Hand/Bank : 427.00 : ---

(ii) Unadjusted Advances

(iii) Total : 427.00



GENERAL FINANCIAL RULES 2017 Ministry of Finance Department of Expenditure FORM GFR 124

Certified that I have satisfied myself that the conditions on which grants were sanctioned have been duly fulfilled/are being fulfilled and that I have exercised following checks to see that the money has been actually utilized for the purpose for which it was sanctioned:

- (i) The main accounts and other subsidiary accounts and registers (including assets registers) are maintained as prescribed in the relevant Act/Rules/Standing instructions (mention the Act/Rules) and have been duly audited by designated auditors. The figures depicted above tally with the audited figures mentioned in financial statements/accounts.
- (ii) There exist internal controls for safeguarding public funds/assets, watching outcomes and achievements of physical targets against the financial inputs, ensuring quality in asset creation etc. & the periodic evaluation of internal controls is exercised to ensure their effectiveness.
- (iii) To the best of our knowledge and belief, no transactions have been entered that are in violation of relevant Act/Rules/standing instructions and scheme guidelines.
- (iv) The responsibilities among the key functionaries for execution of the scheme have been assigned in clear terms and are not general in nature.
- (v) The benefits were extended to the intended beneficiaries and only such areas/districts were covered where the scheme was intended to operate.
- (vi) The expenditure on various components of the scheme was in the proportions authorized as per the scheme guidelines and terms and conditions of the grants-in-aid.
- (vii) It has been ensured that the physical and financial performance under...... (name of the scheme has been according to the requirements, as prescribed in the guidelines issued by Govt. of India and the performance/targets achieved statement for the year to which the utilization of the fund resulted in outcomes given at Annexure – I duly enclosed.
- (viii)The utilization of the fund resulted in outcomes given at Annexure II duly enclosed (to be formulated by the Ministry/Department concerned as per their requirements/specifications.)
- (ix) Details of various schemes executed by the agency through grants-in-aid received from the same Ministry or from other Ministries is enclosed at Annexure –II (to be formulated by the Ministry/Department concerned as per their requirements/specifications).

Date: 8-5.2023 Place: TIRUCHY

Signature Name :Dr. R. Jahir Hussain Chief Finance Officer (Head of the Finance)

BURSAR JAMAL MOHAMED COLLEGE (AUTONOMOUS) TIRUCHIRAPPALLI-20.

Signature

Name : Dr. S. Ismail Mohideen Head of the Organization PRINCIPAL

JAMAL MOHAMED COLLEGE (AUTONOMOUS) M. TIRUCHIRAPPALLI-620 020.

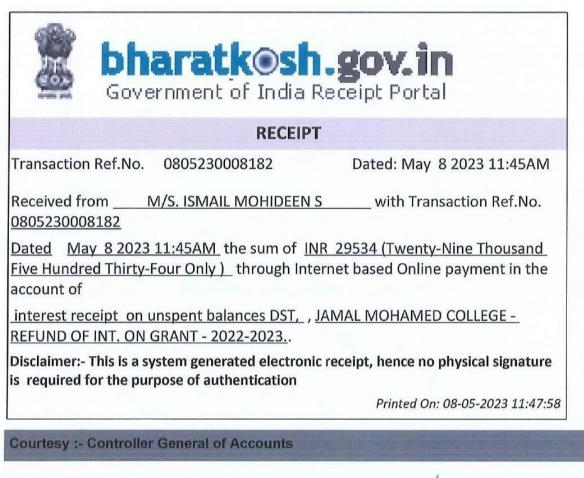
ma Signature

Name : CA A. Abdul Salam



UDIN: 23201447BGN TAY 4660

Enclosure 3



PRINCIPAL JAMAL MOHAMED COLLEGE (AUTONOMOUS) TIRUCHIRAPPALLI-620 020. V.14. ng

2

JAMAL INSTRUMENTATION CENTRE (JAMIC)

JAMAL MOHAMED COLLEGE (AUTONOMOUS)

Accredited (3rd Cycle) with 'A' Grade by NAAC DST- FIST Funded (Affiliated to Bharathidasan University) TIRUCHIRAPPALLI – 620 020




ABOUT JAMAL MOHAMED COLLEGE :

Jamal Mohamed College, was founded in 1951, an autonomous institution, affiliated to the Bharathidasan University, Tiruchirappalli. The college is administered by the Society of Jamal Mohamed College, is established in a sprawling land area of 87 acres. The college is accredited (3rd Cycle) with 'A' grade by NAAC. The college has been identified as the "College with Potential for Excellence" by the UGC.

JAMIC :

The Department of Science & Technology, Government of India has sanctioned a sum of Rs.110 lakh (Rupees One crore and Ten lakh only) to Jamal Mohamed College (Autonomous) in 2019 at Level '0', under FIST(Fund for Improvement of Science programme.

Jamal Instrumentation Centre (JAMIC) was established under FIST programme to uplift the quality of research carried out by the students, scholars and faculty members of this college and nearby institutions in basic as well as applied field of sciences at a very affordable cost.



FT-IR Spectrometer (Model ALPHA II, Bruker Germany)



- The FTIR spectrometer ALPHA II combines outstanding quality with a small footprint and sets a benchmark in terms of user convenience. With the integrated panel PC and the touch-based operation, FTIR spectroscopy has never been easier.
- The ALPHA II features a new way to operate an FTIR spectrometer. With the integrated panel PC and the dedicated OPUS-TOUCH user interface it takes only three touches for measurement, evaluation and report generation.
- •The ALPHA II represents the enhanced follow-up model of the very successful ALPHA spectrometer.
- The ALPHA II includes a durable diode laser operated with patented technology to achieve a very high wave number accuracy.
- The well-proven RockSolidTM interferometer accomplishes consistent high-quality results with outstanding stability.
- Multiple sampling accessories for transmission, attenuated total reflection (ATR), external and diffuse reflection are available to fulfill the requirements for many different analytical questions.

Bruker MultiRAM Stand Alone FT Raman Spectrometer

- Automatic Accessory Recognition (AAR) and Automatic Component Recognition (ACR)
- *Collection Optics* High-throughput 180° collection lens standard.
- Sources Primary laser excitation in the near infrared region of 1064nm with maximum power of 0.5W or 1.0W and divergence angle of 2mrad and White light source for Raman background correction.
- Detectors:
 - InGAs (3600 70 cm⁻¹) and Ge (3500 70 cm⁻¹)
- Stokes shift down to 50cm⁻¹ and Spectral Resolution of 0.8 cm⁻¹
- Wave number Accuracy 0.1 cm⁻¹.





BINARY HPLC Model : Breeze QS - Waters(USA)

- This system adopts high pressure gradient style with dual pump. It includes two infusion pumps and UV-visible detector which are used for on-line testing. It is also used for laboratory's small scale preparation, the preparative process enlargement research and purifying the polypeptide and so on.
- It can solve semi-preparative and other small scale products purification, the loading volumes can be achieved to grams to meet with laboratory's needs and research. Flexible system configuration which is used for 10-50 mm pre packed column and axial compression column.
- This system includes two high pressure preparative pumps. It can realize the high pressure gradient operation and can also equip with one unit of preparative sampling pump to satisfy with large volume in demand. All GLP can accumulate the number of stroke of plunger piston.
- This system adopts high pressure gradient style with dual pump and can use manual programming through large screen display.
- It can also write programme through working station which can change gradient procedure at any time to achieve the ideal gradient elution effect.
- It is not only suitable for common products testing but also the liquid phase chromatography analysis.

Atomic Absorption Spectrometer Model : ICE FIOS 1



- The Thermo Scientific[™] iCE FIOS AAS incorporates a unique ten lamp carousel that enables the measurement of a wide range of elements, expanding your AAS analysis.
- The flame atomizer combined with the dual beam optical system enables the analysis of elements in the concentration range of sub ppm to %.
- Easy-access ten lamp carousel with the capability to read coded lamps High light transmission for high precision and accuracy.
- Automatic fuel flow and burner position optimisation to ease method development
- Software controlled burner with horizontal, vertical and angular movement to optimise performance
- Comprehensive cookbook tool for users to help in method development
- Flexibility and reduced warm-up time for lamps increasing productivity.

Service Charge Details (Per Sample)

Analytical Equipment	Beneficiaries of host Institute	Academia	Industries
FT-IR Spectrometer (Model ALPHA II, Bruker-Germany)	Rs. 80/- + GST	Rs. 100/- + GST	Rs. 150/- + GST
Multi RAM Bruker FT Raman Spectrometer	Rs. 300/- + GST	Rs. 400/- + GST	Rs. 500/- + GST
Atomic Absorption Spectrometer Model: ICE FIOS 1	Rs. 100/- + GST	Rs. 200/- + GST	Rs. 200/- + GST
Binary HPLC	Rs. 1000/- + GST	Rs. 1500/- + GST	Rs. 2000/- + GST

CONTACT DETAILS

Co-ordinator DST-FIST Programme

DR. R. JAHIR HUSSAIN

Head i/c & Associate Professor of Mathematics Jamal Mohamed College(Autonomous) No.7, Race Course Road, Khaja Nagar, Tiruchirappalli –20. Mob : +91-9443836946 E-mail ID : hssn_jhr@yahoo.com : rj@jmc.edu

Instrument in-charges

FT-IR Spectrometer

FT Raman Spectrometer

Binary HPLC

Atomic Absorption Spectrometer

Lab Technician

Dr. M. PURUSHOTHAMAN

Assistant Professor of Chemistry, Jamal Mohamed College(Autonomous) Tiruchirappalli-20 Mob : +91-9894419774 E-mail ID : purush.alpha@gmail.com

Dr. A. ABBAS MANTHIRI Assistant Professor of Physics, Jamal Mohamed College(Autonomous) Tiruchirappalli-20 Mob : +91-9865114999 E-mail ID : amphysics786@gmail.com

Dr. N. AHAMED SHERIF Assistant Professor of Botany,

Jamal Mohamed College (Autonomous) Tiruchirappalli-20 Mob : +91-9894637172 E-mail ID : nahamedsherif@gmail.com

Dr. A. SADIQ BUKHARI Assistant Professor of Zoology, Jamal Mohamed College(Autonomous) Tiruchirappalli-20. Mob : +91-9843380146 E-mail ID : drabjmc2006@gmail.com

Mr. A. MUHAMMED ARIFF Technician Jamal Mohamed College(Autonomous) Tiruchirappalli-20 Mob : +91-8489805389 E-mail ID : muhamedariff2816@gmail.com